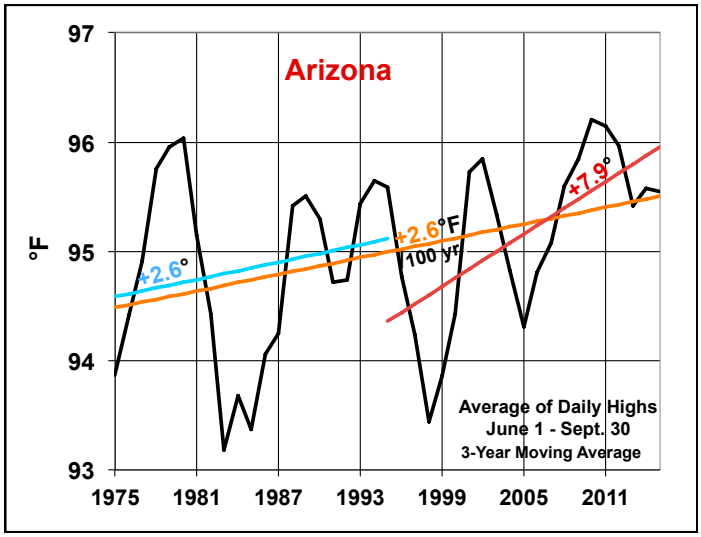
Arizona
°F
97
96
95
94
93
1975
1981
1987
1993
1999
2005
2011
+2.6°
+2.6°F
/100 yr
+7.9°
Average of Daily Highs
June 1 - Sept. 30
3-Year Moving Average

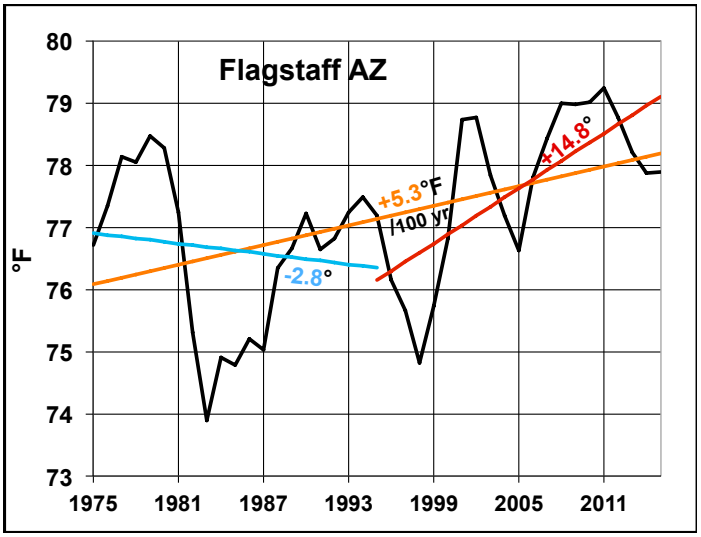
Flagstaff AZ
°F
80
79
78
77
76
75
74
73
1975
1981
1987
1993
1999
2005
2011
-2.8°
+5.3°F
/100 yr
+14.8°

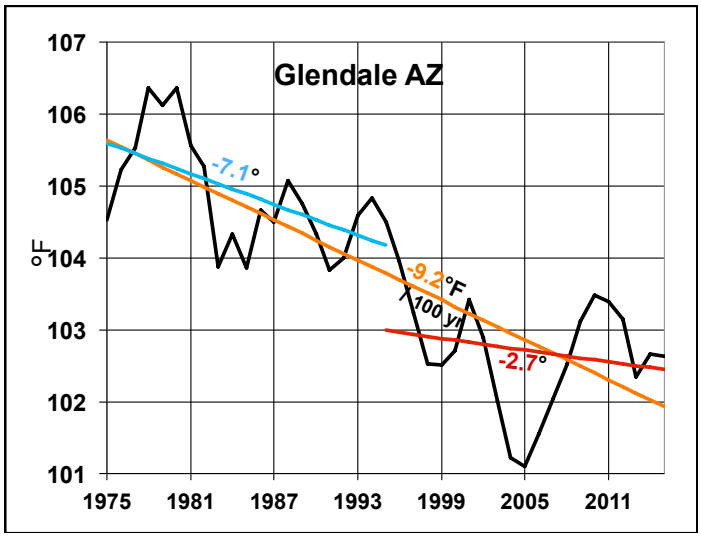
Glendale AZ
°F
107
106
105
104
103
102
101
1975
1981
1987
1993
1999
2005
2011
-7.1°
-9.2°F
/100 yr
-2.7°

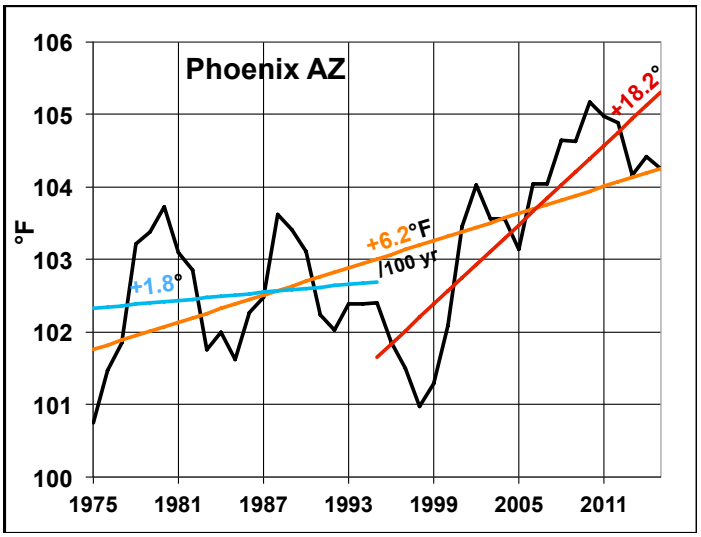
Phoenix AZ
°F
106
105
104
103
102
101
100
1975
1981
1987
1993
1999
2005
2011
+1.8°
+6.2°F
/100 yr
+18.2°

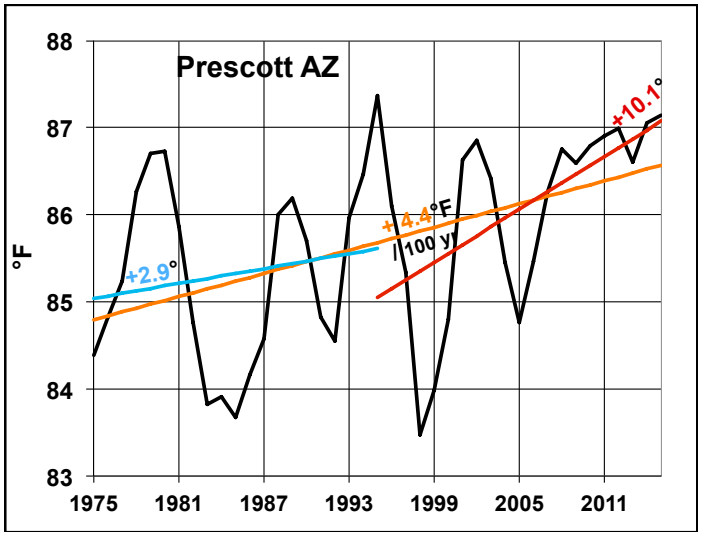
Prescott AZ
°F
88
87
86
85
84
83
1975
1981
1987
1993
1999
2005
2011
+2.9°
+4.4°F
/100 yr
+10.1°

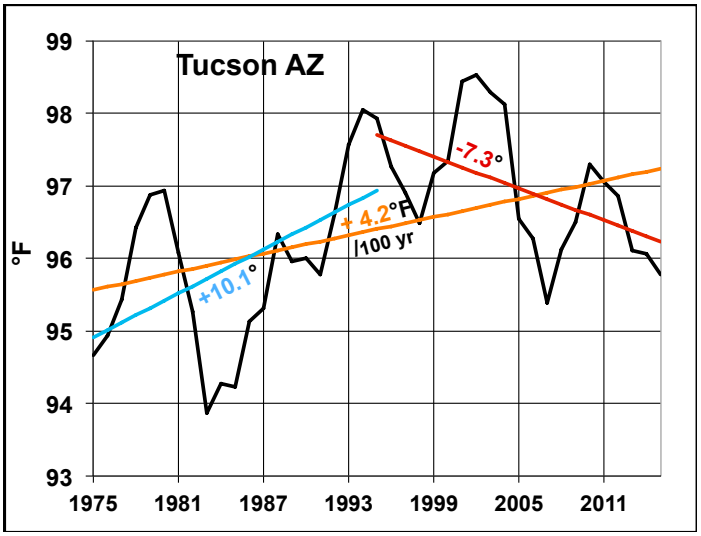
Tucson AZ
°F
99
98
97
96
95
94
93
1975
1981
1987
1993
1999
2005
2011
-7.3°
+ 4.2°F
/100 yr
+10.1°

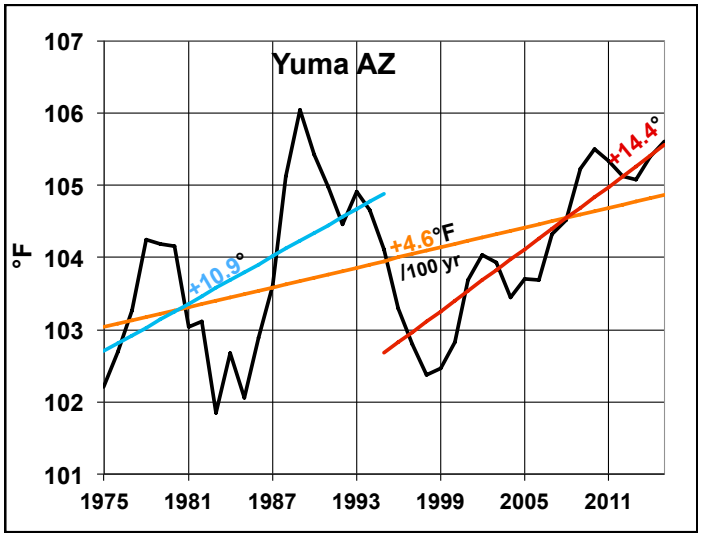
Yuma AZ
°F
107
106
105
104
103
102
101
1975
1981
1987
1993
1999
2005
2011
+10.9°
+4.6°F
/100 yr
+14.4°