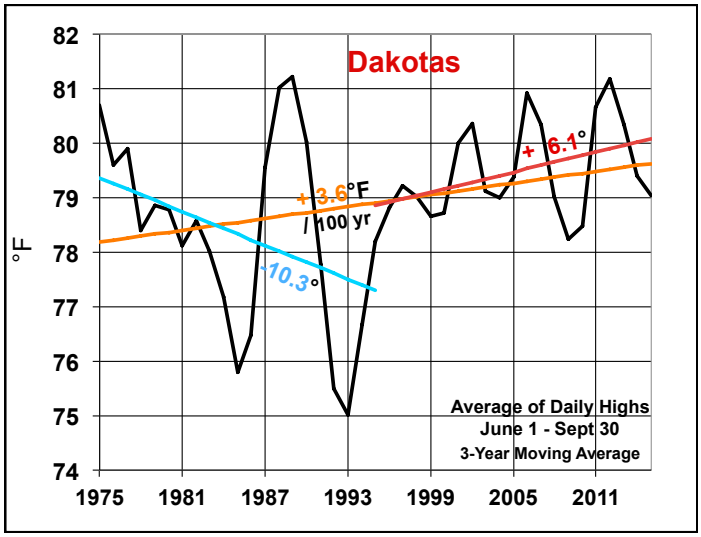
Dakotas
°F
82
81
80
79
78
77
76
75
74
1975
1981
1987
1993
1999
2005
2011
+ 3.6°F
/ 100 yr
+ 6.1°
-10.3°
Average of Daily Highs
June 1 - Sept 30
3-Year Moving Average

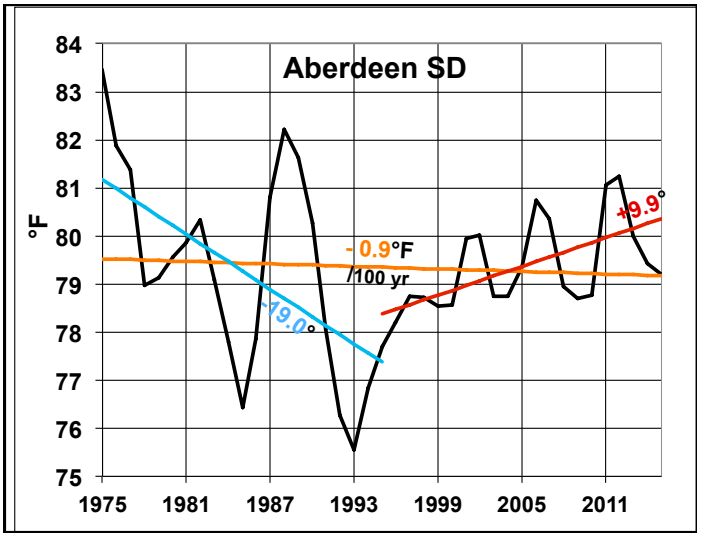
Aberdeen SD
°F
84
83
82
81
80
79
78
77
76
75
1975
1981
1987
1993
1999
2005
2011
- 0.9°F
/100 yr
+9.9°
-19.0°

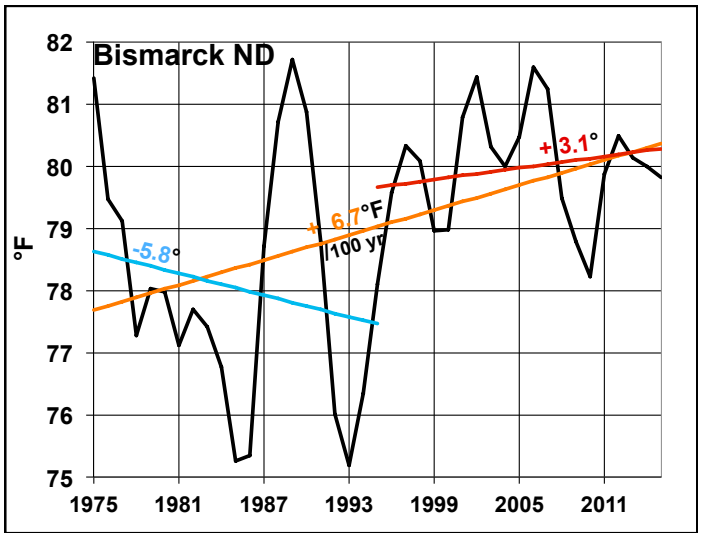
Bismarck ND
°F
82
81
80
79
78
77
76
75
1975
1981
1987
1993
1999
2005
2011
+ 3.1°
+ 6.7°F
/100 yr
-5.8°

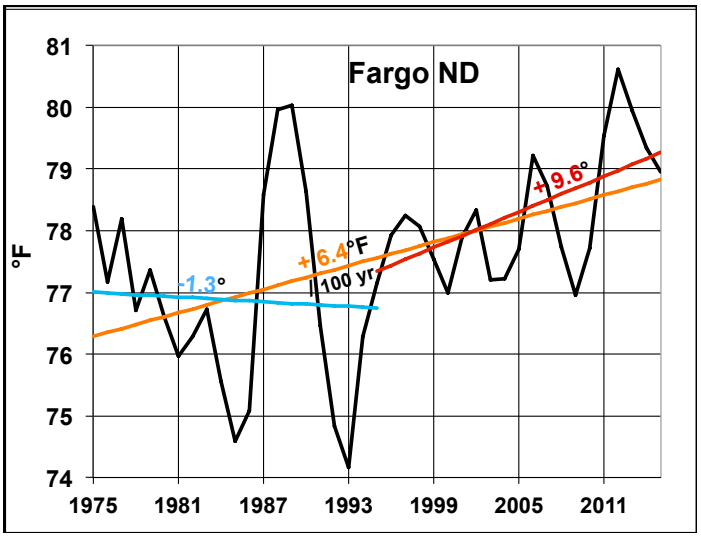
Fargo ND
°F
81
80
79
78
77
76
75
74
1975
1981
1987
1993
1999
2005
2011
+9.6°
+ 6.4°F
/100 yr
-1.3°

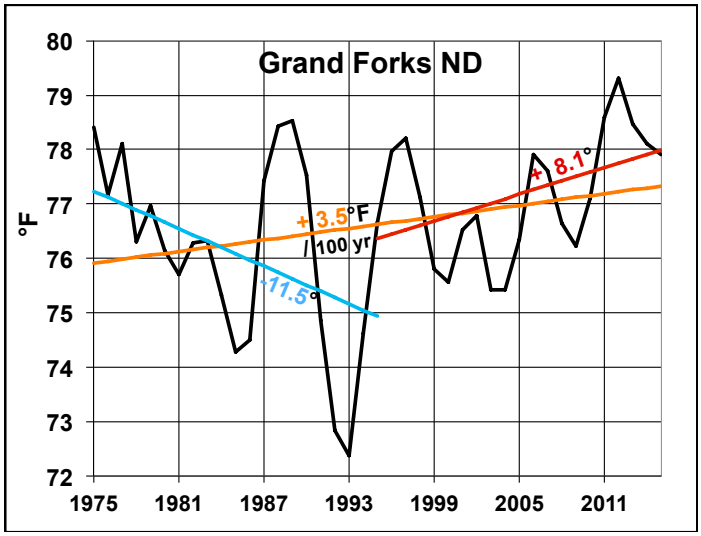
Grand Forks ND
°F
80
79
78
77
76
75
74
73
72
1975
1981
1987
1993
1999
2005
2011
+ 8.1°
+ 3.5°F
/100 yr
-11.5°

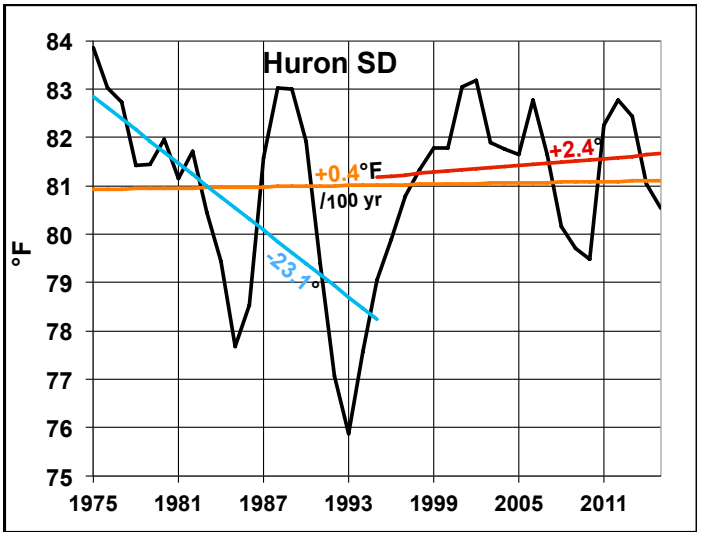
Huron SD
°F
84
83
82
81
80
79
78
77
76
75
1975
1981
1987
1993
1999
2005
2011
+2.4°
+0.4°F
/100 yr
-23.1°

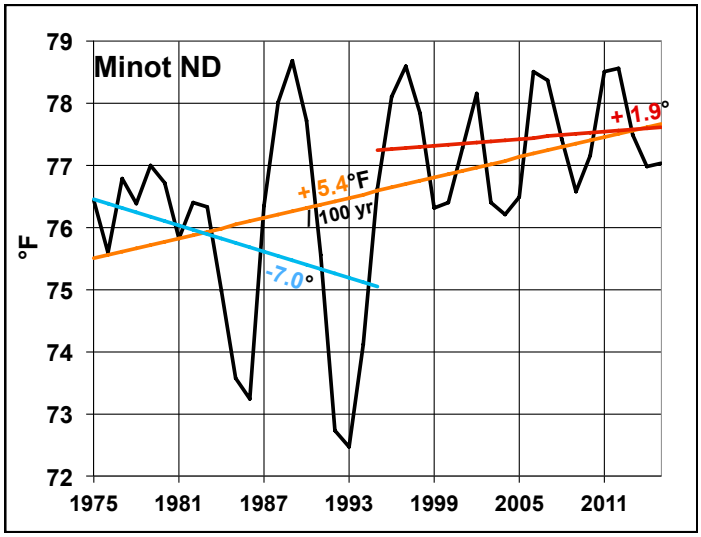
Minot ND
°F
79
78
77
76
75
74
73
72
1975
1981
1987
1993
1999
2005
2011
+ 5.4°F
/ 100 yr
-7.0°
+ 1.9°

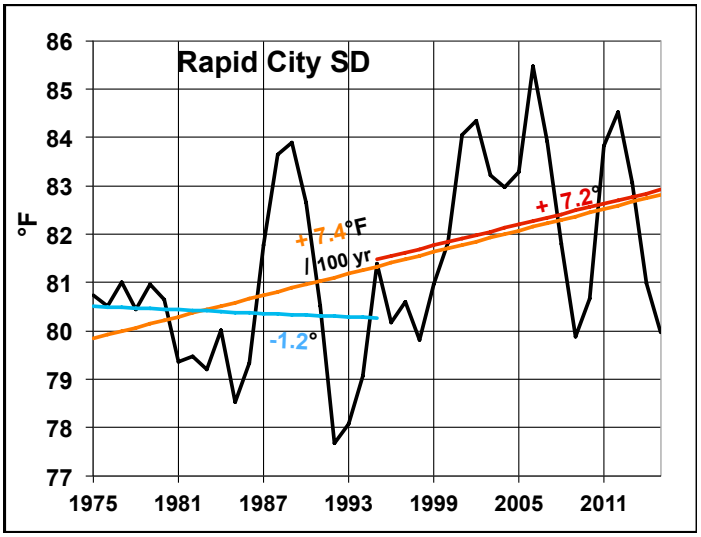
Rapid City SD
°F
86
85
84
83
82
81
80
79
78
77
1975
1981
1987
1993
1999
2005
2011
+ 7.4°F
/ 100 yr
-1.2°
+ 7.2°

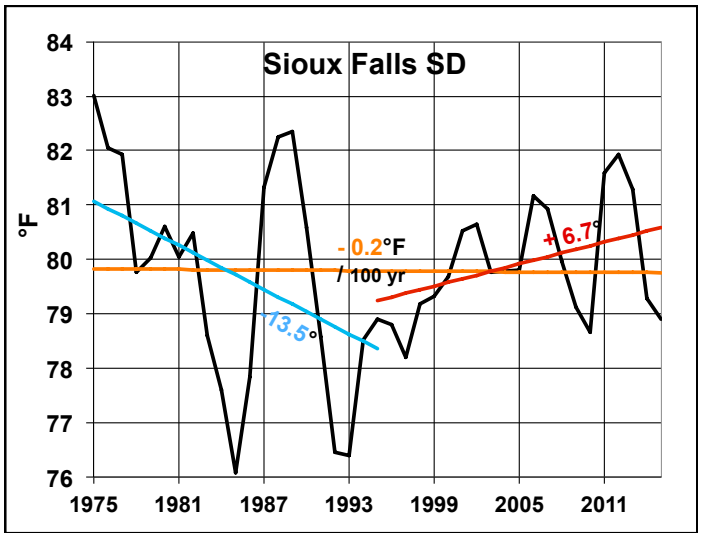
Sioux Falls SD
°F
84
83
82
81
80
79
78
77
76
1975
1981
1987
1993
1999
2005
2011
- 0.2°F
/ 100 yr
-13.5°
+ 6.7°