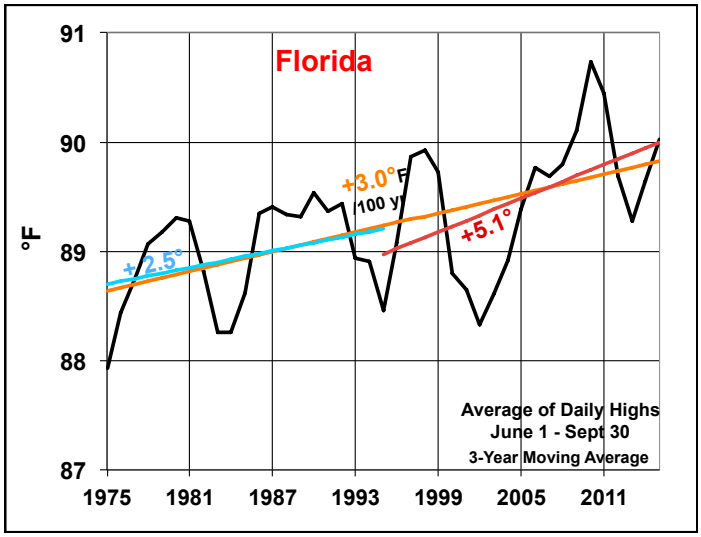
Florida
°F
91
90
89
88
87
1975
1981
1987
1993
1999
2005
2011
+2.5°
+3.0°F
/100 yr
+5.1°
Average of Daily Highs
June 1 - Sept 30
3-Year Moving Average

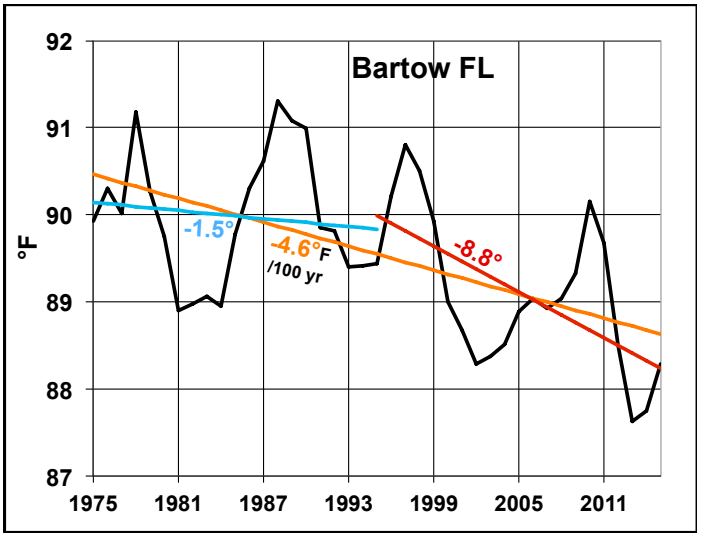
Bartow FL
°F
92
91
90
89
88
87
1975
1981
1987
1993
1999
2005
2011
-1.5°
-4.6°F
/100 yr
-8.8°

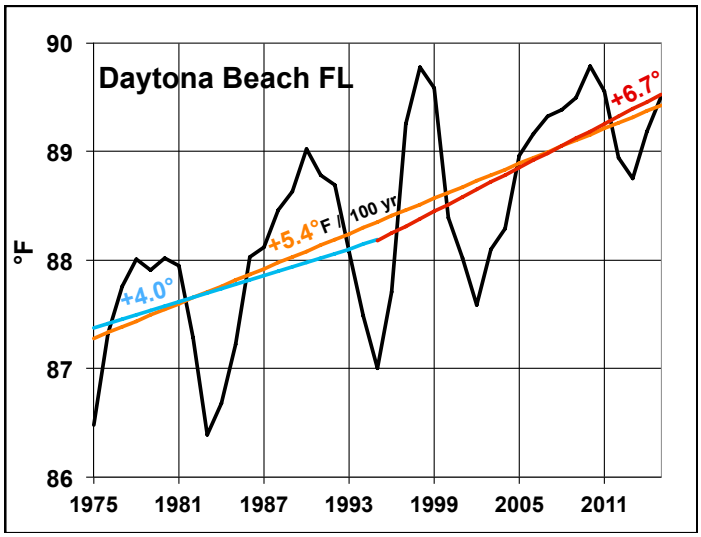
Daytona Beach FL
°F
90
89
88
87
86
1975
1981
1987
1993
1999
2005
2011
+4.0°
+5.4°F
/100 yr
+6.7°

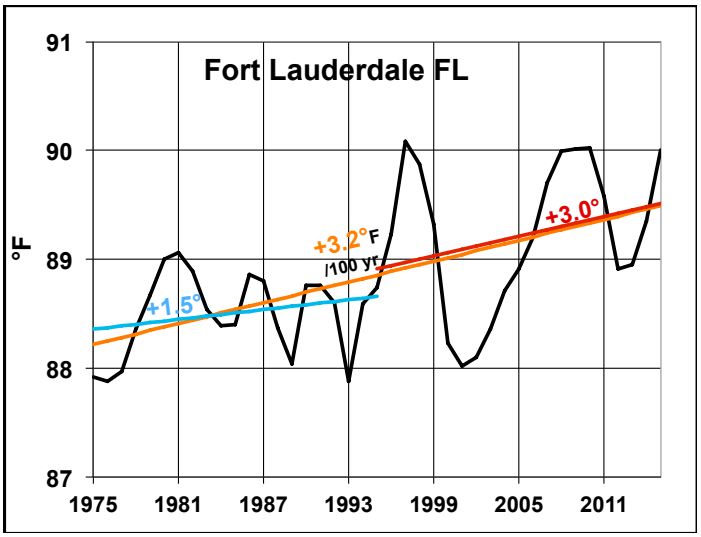
Fort Lauderdale FL
°F
91
90
89
88
87
1975
1981
1987
1993
1999
2005
2011
+1.5°
+3.2°F
/100 yr
+3.0°

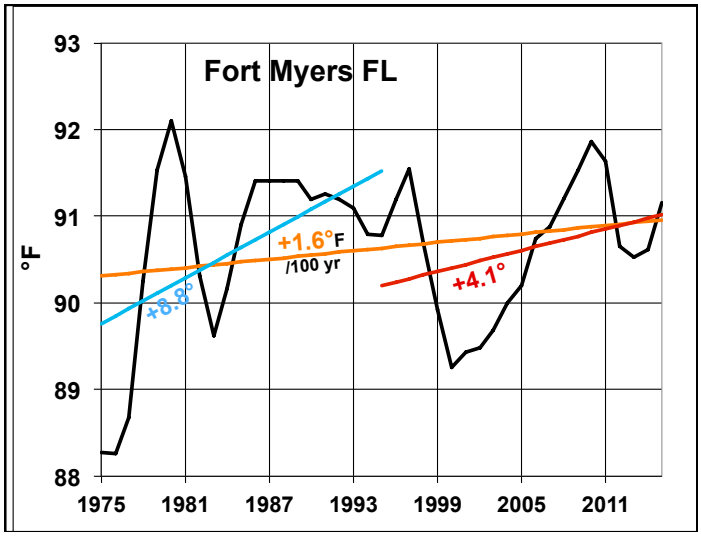
Fort Myers FL
°F
93
92
91
90
89
88
1975
1981
1987
1993
1999
2005
2011
+8.8°
+1.6°F
/100 yr
+4.1°

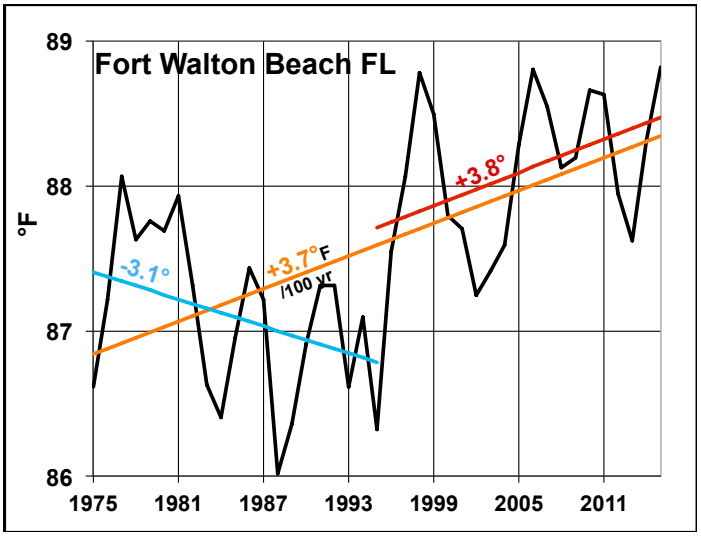
Fort Walton Beach FL
°F
89
88
87
86
1975
1981
1987
1993
1999
2005
2011
-3.1°
+3.7°F
/100 yr
+3.8°

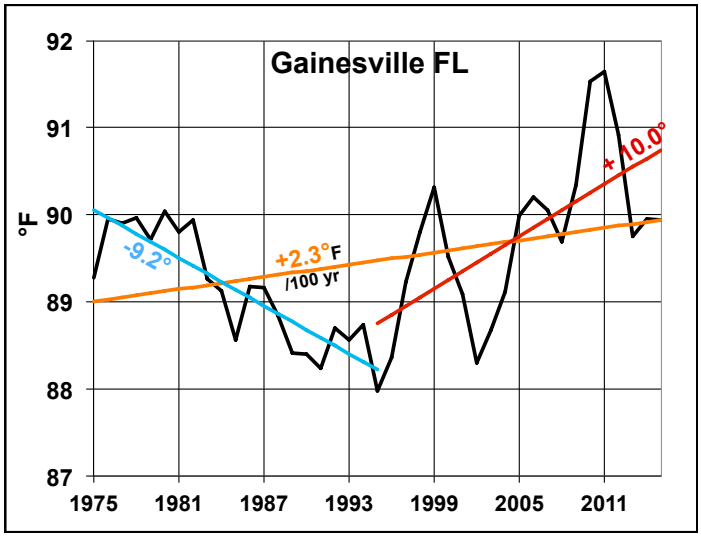
Gainesville FL
°F
92
91
90
89
88
87
1975
1981
1987
1993
1999
2005
2011
-9.2°
+2.3°F
/100 yr
+10.0°

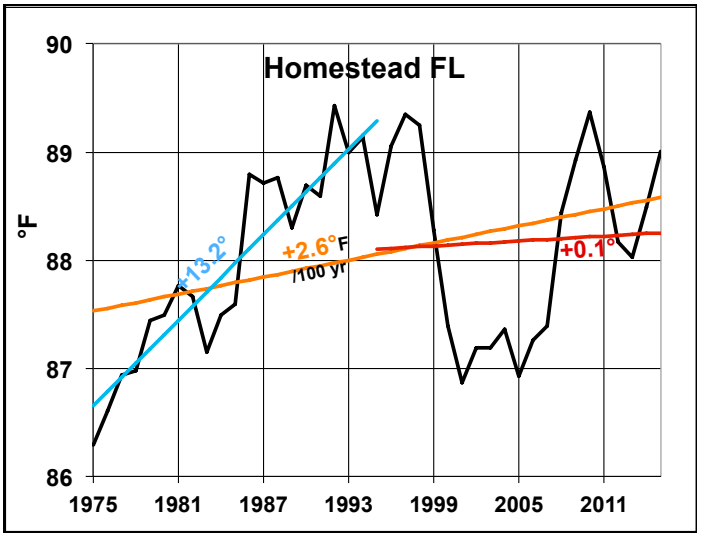
Homestead FL
°F
90
89
88
87
86
1975
1981
1987
1993
1999
2005
2011
+13.2°
+2.6°F
/100 yr
+0.1°

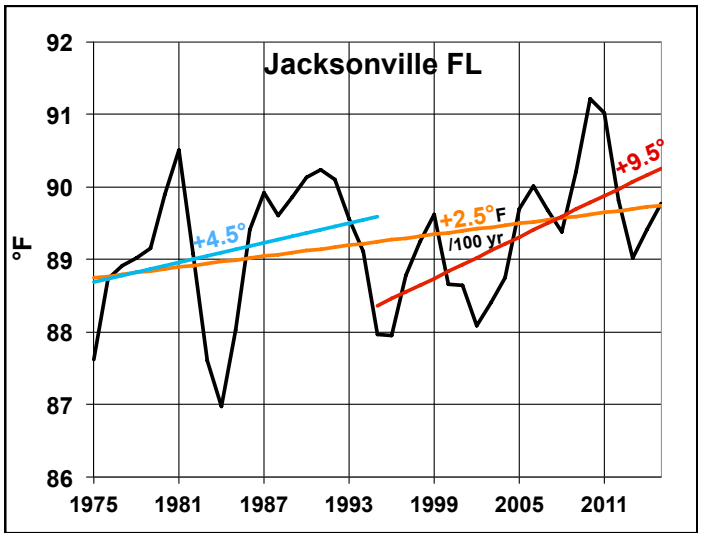
Jacksonville FL
°F
92
91
90
89
88
87
86
1975
1981
1987
1993
1999
2005
2011
+4.5°
+2.5°F
/100 yr
+9.5°

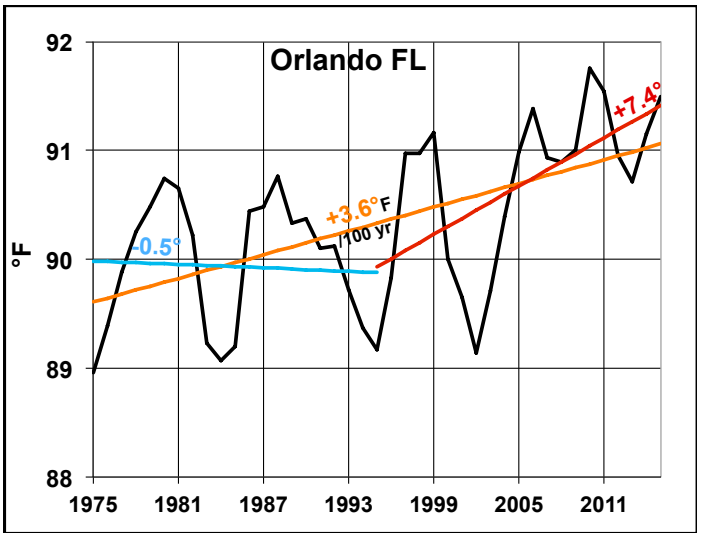
Orlando FL
°F
92
91
90
89
88
1975
1981
1987
1993
1999
2005
2011
-0.5°
+3.6°F
/100 yr
+7.4°

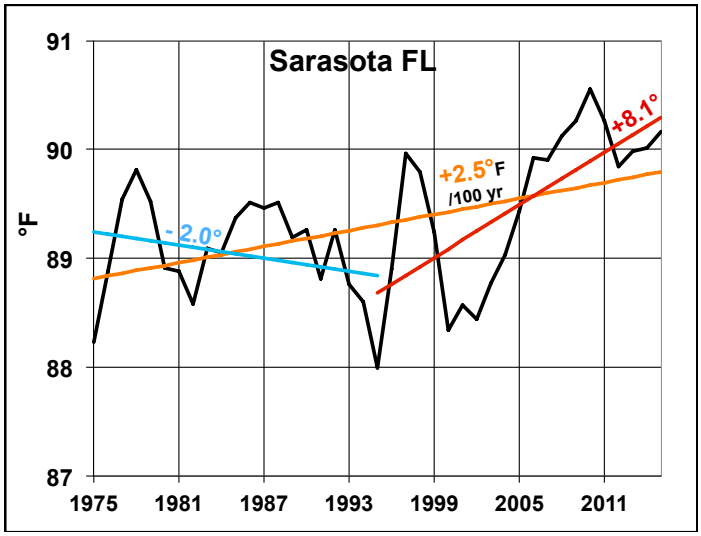
Sarasota FL
°F
91
90
89
88
87
1975
1981
1987
1993
1999
2005
2011
- 2.0°
+2.5°F
/100 yr
+8.1°

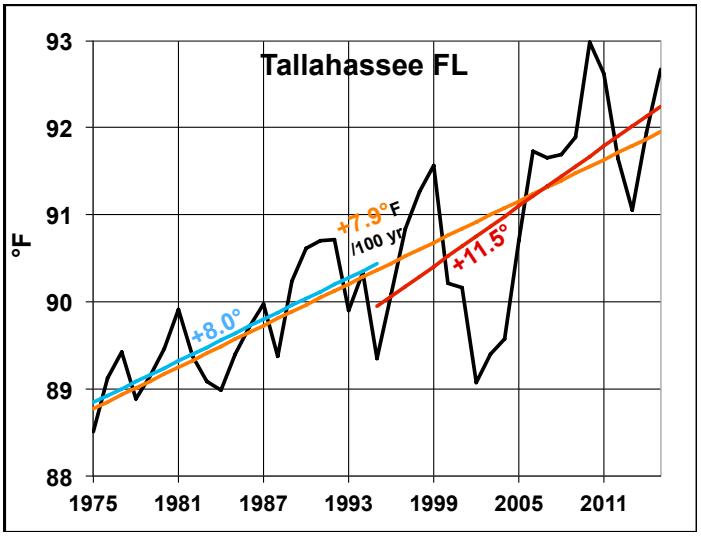
Tallahassee FL
°F
93
92
91
90
89
88
1975
1981
1987
1993
1999
2005
2011
+8.0°
+7.9°F
/100 yr
+11.5°

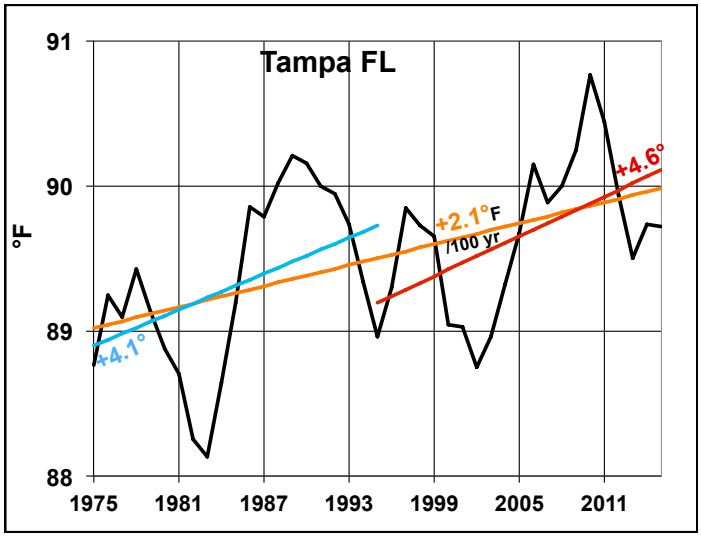
Tampa FL
91
90
89
88
°F
1975
1981
1987
1993
1999
2005
2011
+4.1°
+2.1°F
/100 yr
+4.6°

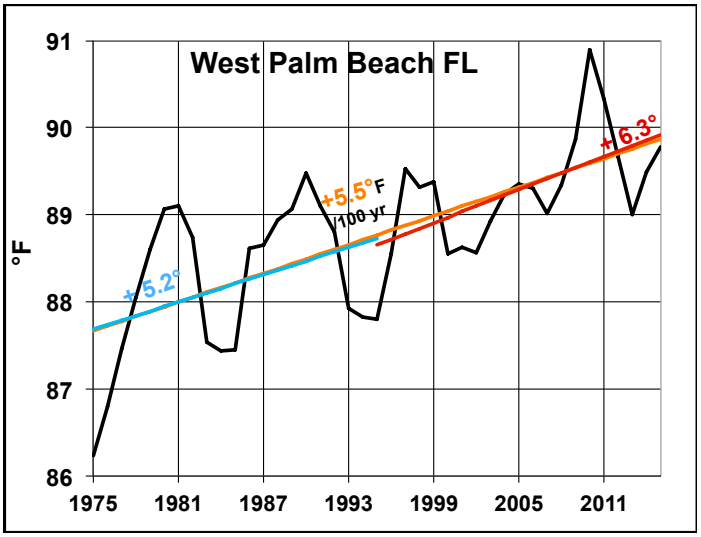
West Palm Beach FL
91
90
89
88
87
86
°F
1975
1981
1987
1993
1999
2005
2011
+5.2°
+5.5°F
/100 yr
+6.3°