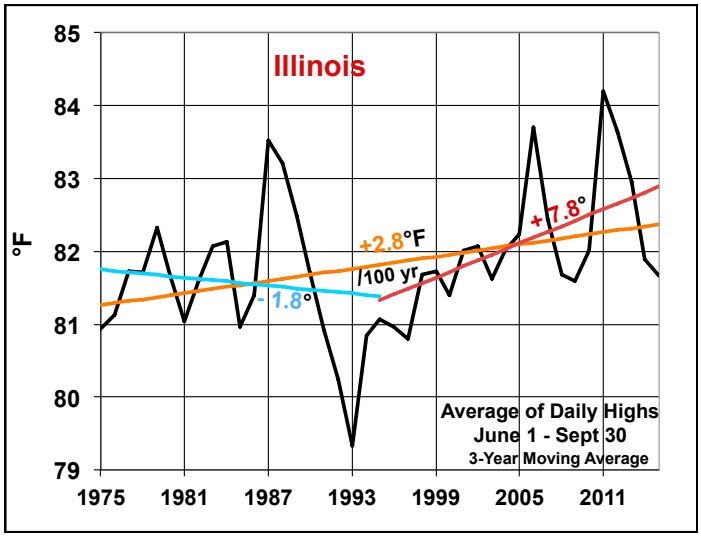
Illinois
°F
85
84
83
82
81
80
79
1975
1981
1987
1993
1999
2005
2011
+2.8°F
/100 yr
- 1.8°
+7.8°
Average of Daily Highs
June 1 - Sept 30
3-Year Moving Average

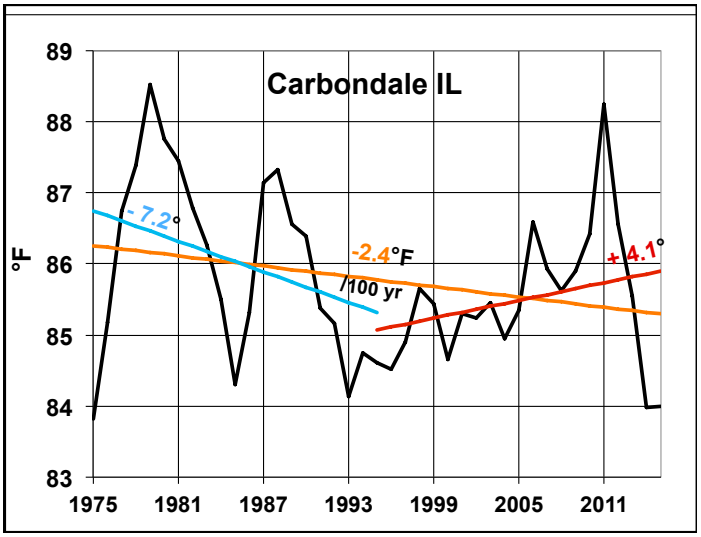
Carbondale IL
°F
89
88
87
86
85
84
83
1975
1981
1987
1993
1999
2005
2011
- 7.2°
-2.4°F
/100 yr
+4.1°

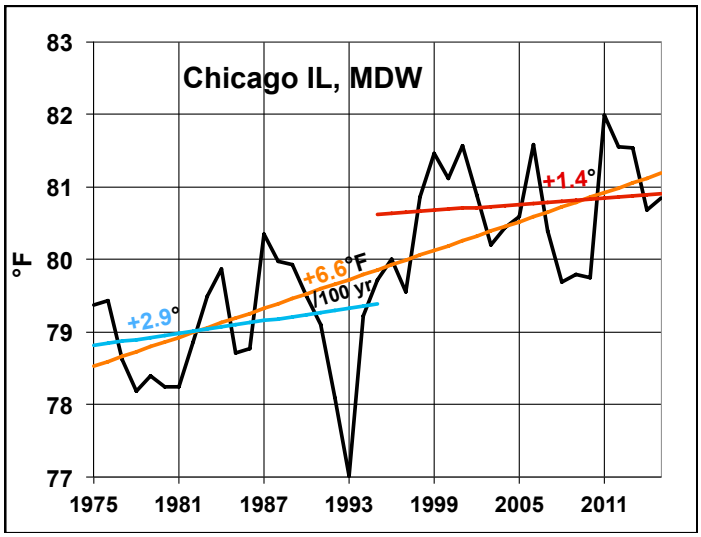
Chicago IL, MDW
°F
83
82
81
80
79
78
77
1975
1981
1987
1993
1999
2005
2011
+2.9°
+6.6°F
/100 yr
+1.4°

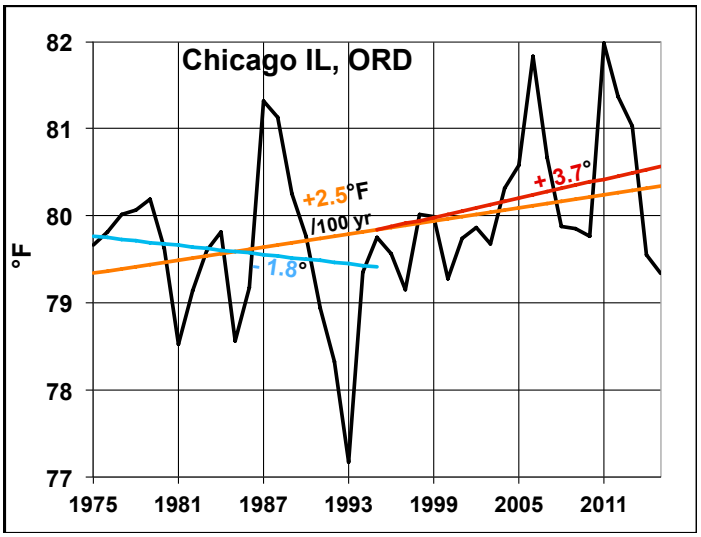
Chicago IL, ORD
°F
82
81
80
79
78
77
1975
1981
1987
1993
1999
2005
2011
+2.5°F
/100 yr
- 1.8°
+3.7°

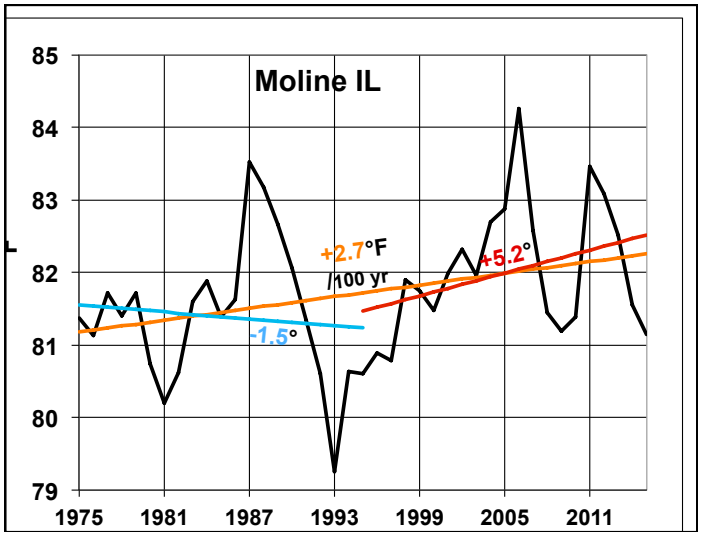
Moline IL
85
84
83
82
81
80
79
1975
1981
1987
1993
1999
2005
2011
+2.7°F
/100 yr
-1.5°
+5.2°

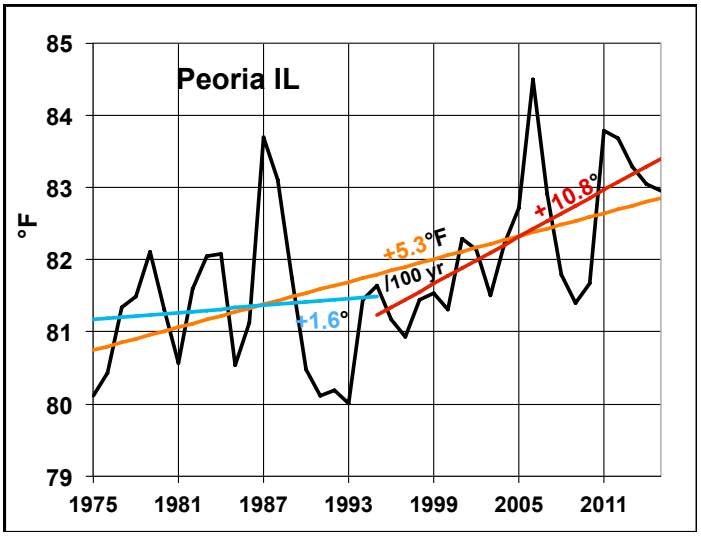
Peoria IL
°F
85
84
83
82
81
80
79
1975
1981
1987
1993
1999
2005
2011
+5.3°F
/100 yr
-1.6°
+10.8°

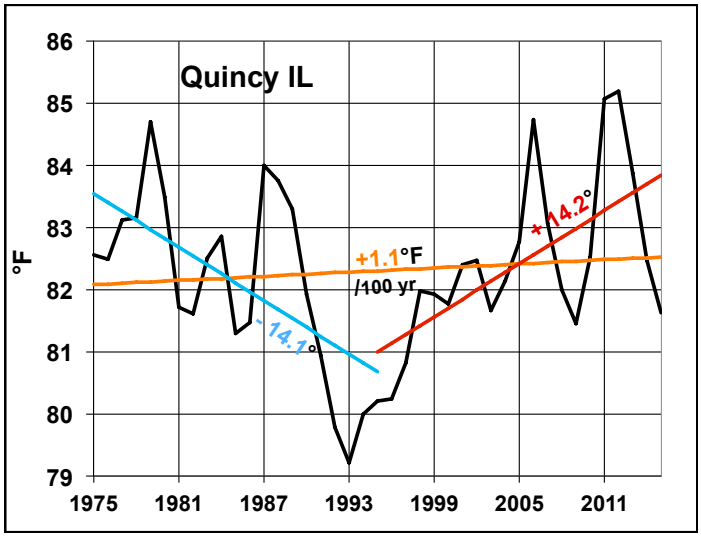
Quincy IL
°F
86
85
84
83
82
81
80
79
1975
1981
1987
1993
1999
2005
2011
+1.1°F
/100 yr
- 14.1°
+14.2°

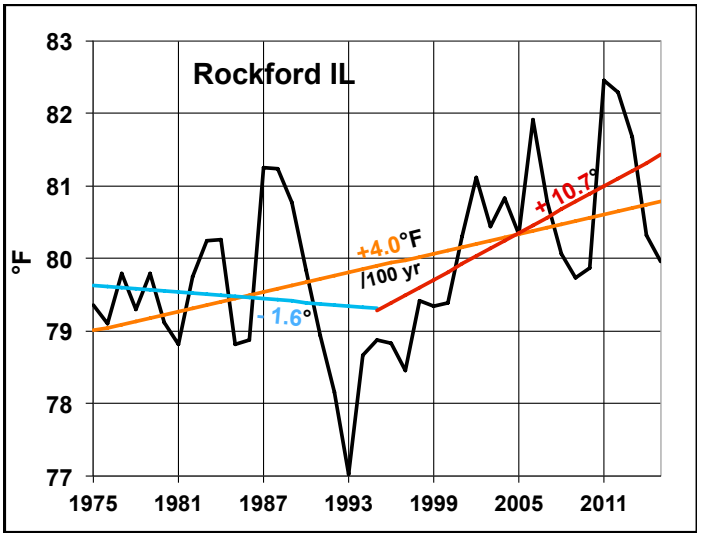
Rockford IL
°F
83
82
81
80
79
78
77
1975
1981
1987
1993
1999
2005
2011
+4.0°F
/100 yr
- 1.6°
+10.7°

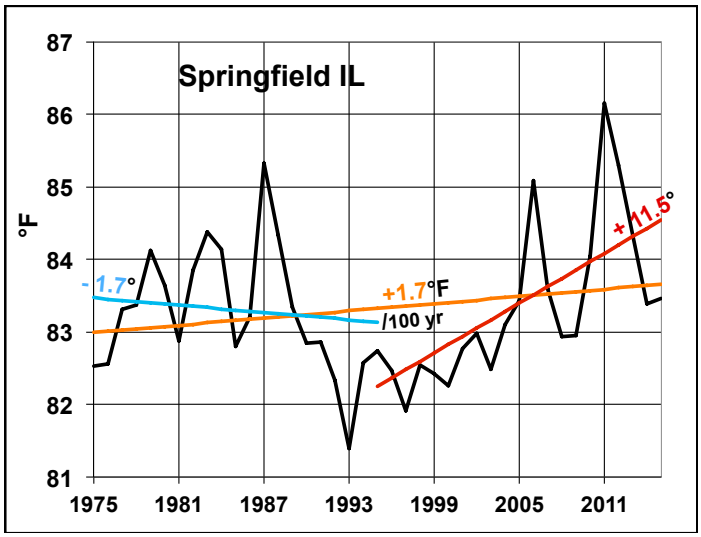
Springfield IL
°F
87
86
85
84
83
82
81
1975
1981
1987
1993
1999
2005
2011
- 1.7°
+1.7°F
/100 yr
+11.5°

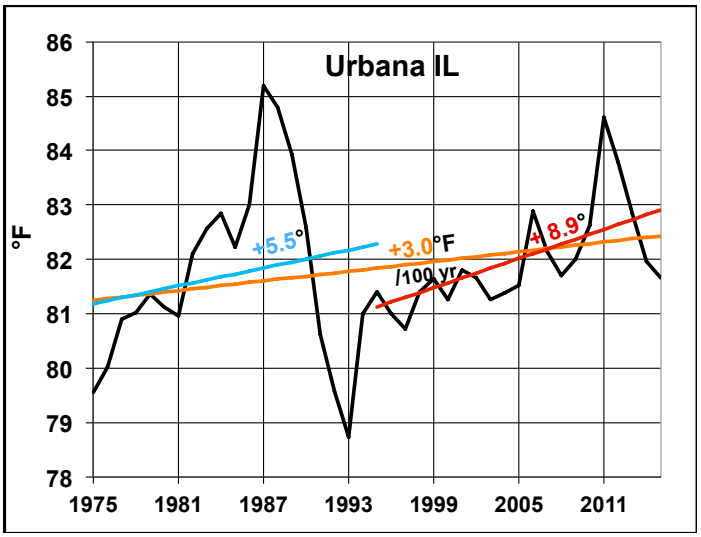
Urbana IL
°F
86
85
84
83
82
81
80
79
78
1975
1981
1987
1993
1999
2005
2011
+5.5°
+3.0°F
/100 yr
+8.9°