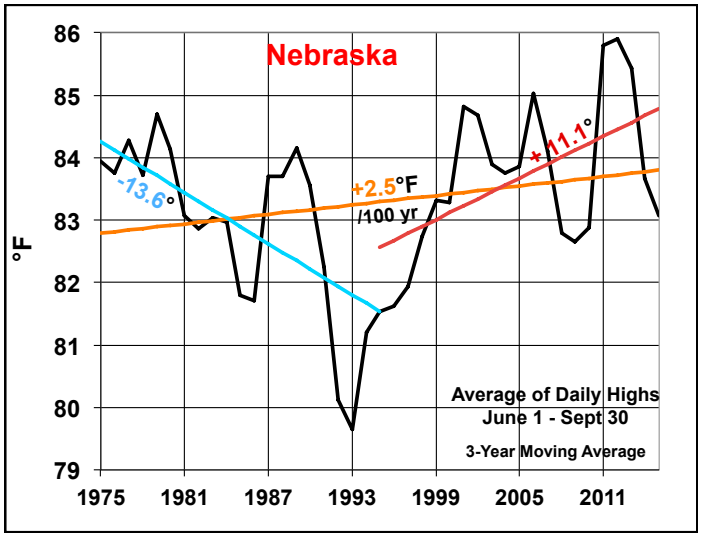
Nebraska
°F
86
85
84
83
82
81
80
79
1975
1981
1987
1993
1999
2005
2011
-13.6°
+2.5°F
/100 yr
+11.1°
Average of Daily Highs
June 1 - Sept 30
3-Year Moving Average

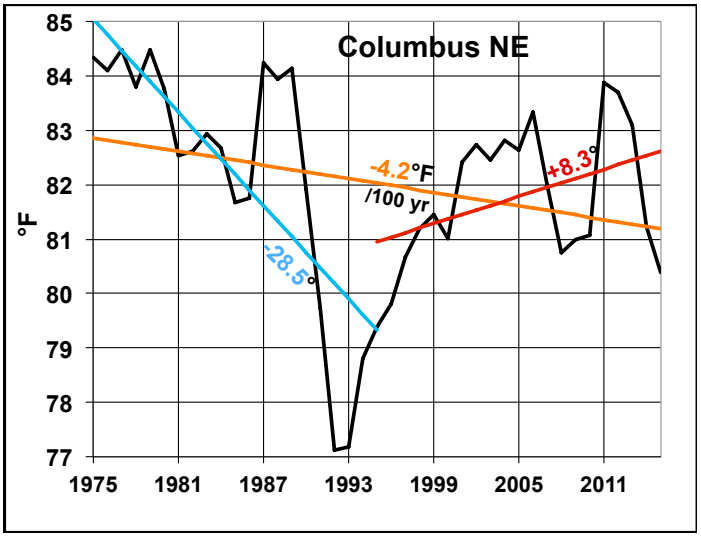
Columbus NE
°F
85
84
83
82
81
80
79
78
77
1975
1981
1987
1993
1999
2005
2011
-28.5°
-4.2°F
/100 yr
+8.3°

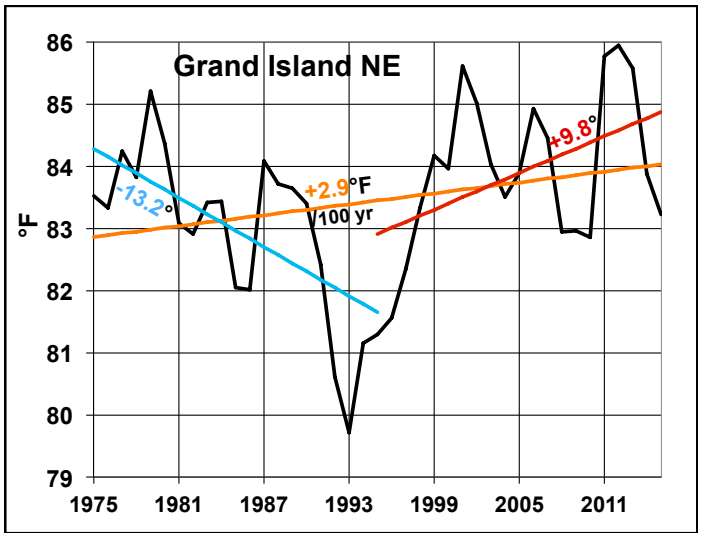
Grand Island NE
°F
86
85
84
83
82
81
80
79
1975
1981
1987
1993
1999
2005
2011
-13.2°
+2.9°F
/100 yr
+9.8°

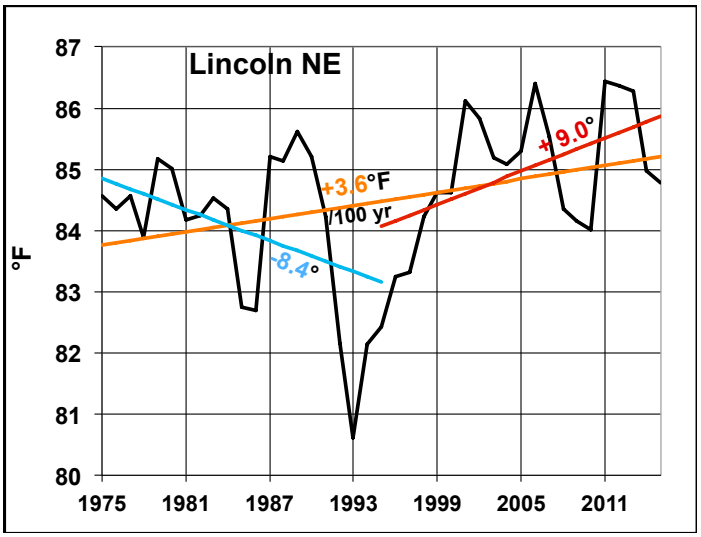
Lincoln NE
°F
87
86
85
84
83
82
81
80
1975
1981
1987
1993
1999
2005
2011
-8.4°
+3.6°F
/100 yr
+9.0°

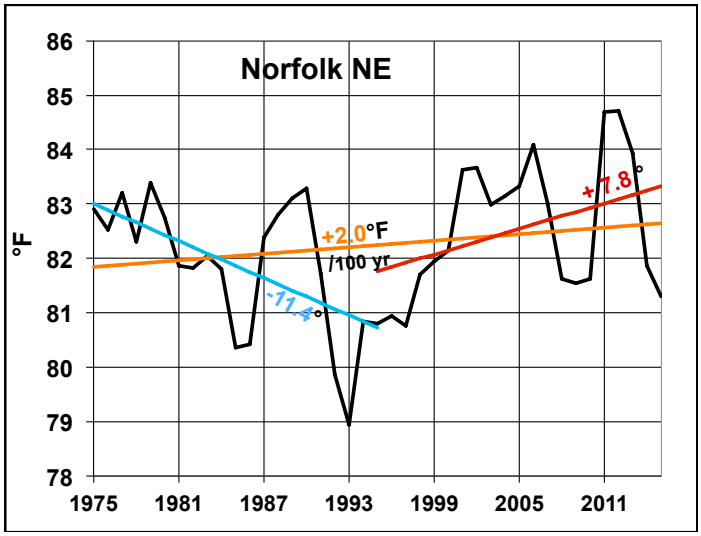
Norfolk NE
°F
86
85
84
83
82
81
80
79
78
1975
1981
1987
1993
1999
2005
2011
-11.4°
+2.0°F
/100 yr
+7.8°

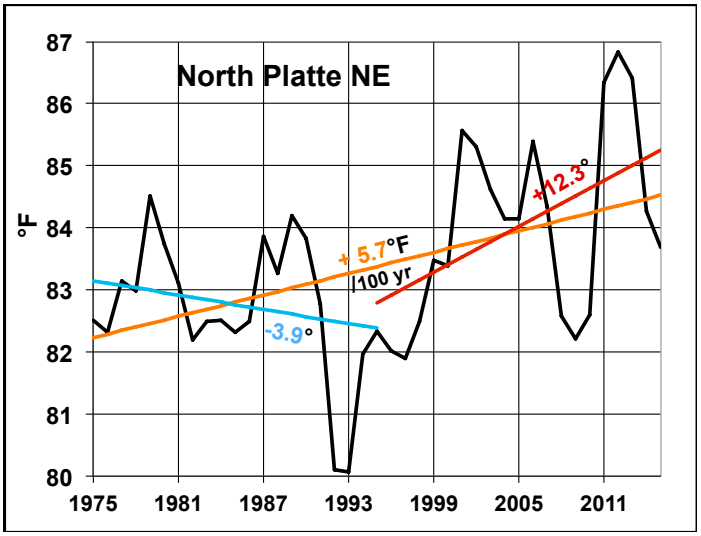
North Platte NE
°F
87
86
85
84
83
82
81
80
1975
1981
1987
1993
1999
2005
2011
-3.9°
+5.7°F
/100 yr
+12.3°

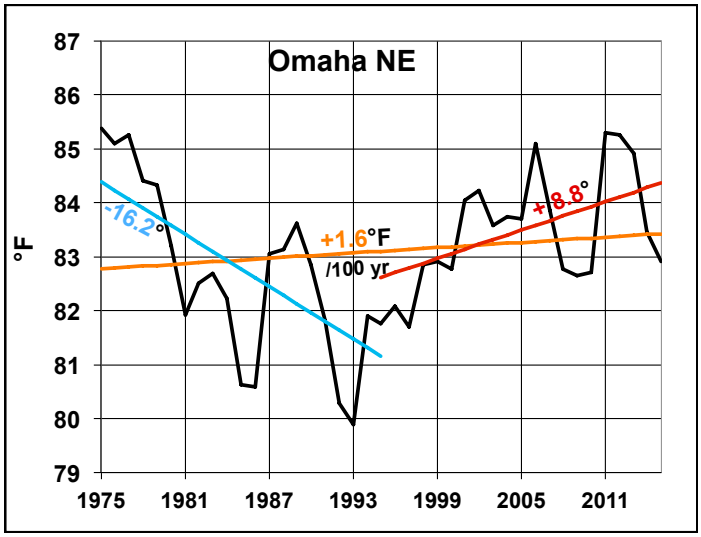
Omaha NE
°F
87
86
85
84
83
82
81
80
79
1975
1981
1987
1993
1999
2005
2011
-16.2°
+1.6°F
/100 yr
+8.8°

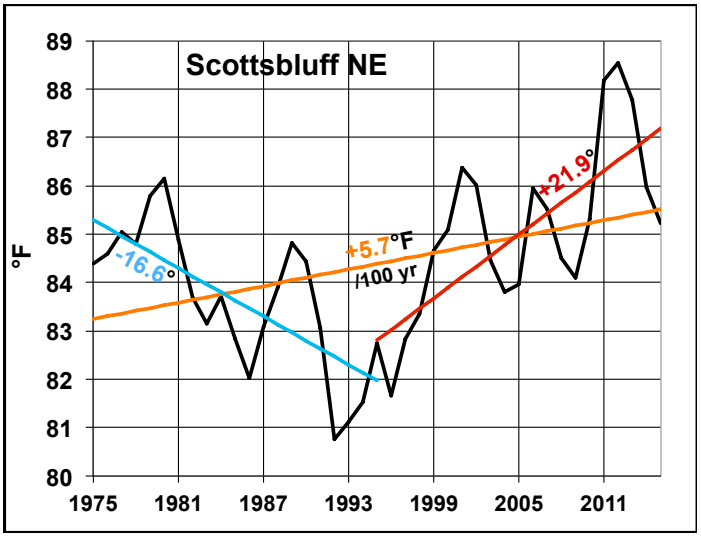
Scottsbluff NE
°F
89
88
87
86
85
84
83
82
81
80
1975
1981
1987
1993
1999
2005
2011
-16.6°
+5.7°F
/100 yr
+21.9°