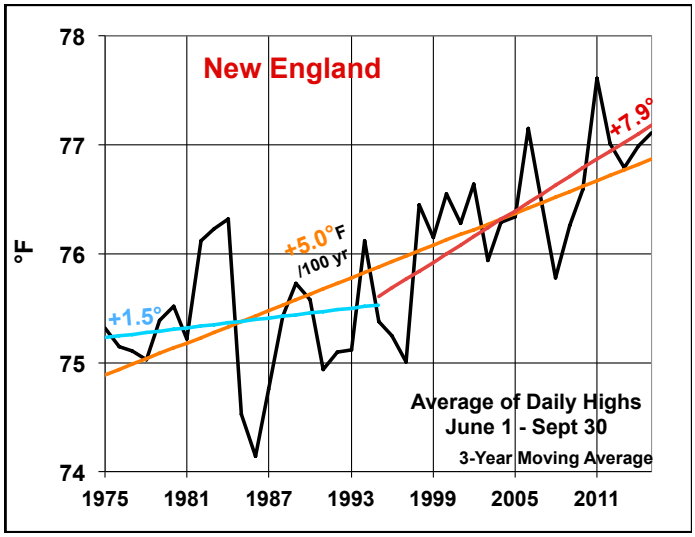
New England
°F
78
77
76
75
74
1975
1981
1987
1993
1999
2005
2011
+1.5°
+5.0°F
/100 yr
+7.9°
Average of Daily Highs
June 1 - Sept 30
3-Year Moving Average

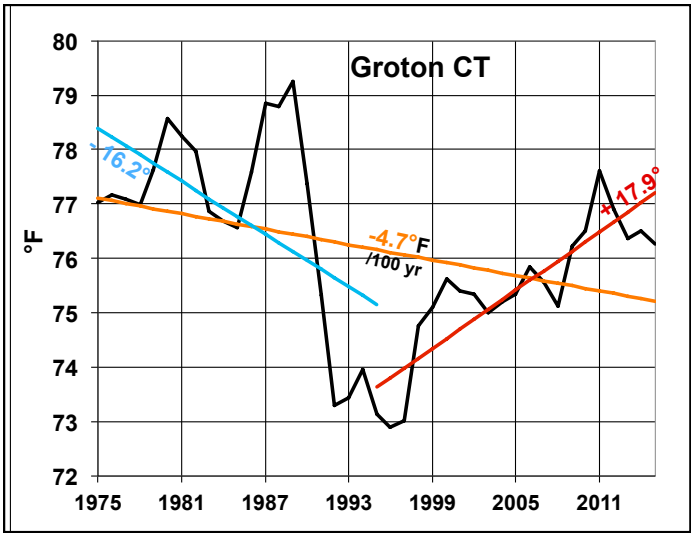
Groton CT
°F
80
79
78
77
76
75
74
73
72
1975
1981
1987
1993
1999
2005
2011
-16.2°
-4.7°F
/100 yr
+17.9°

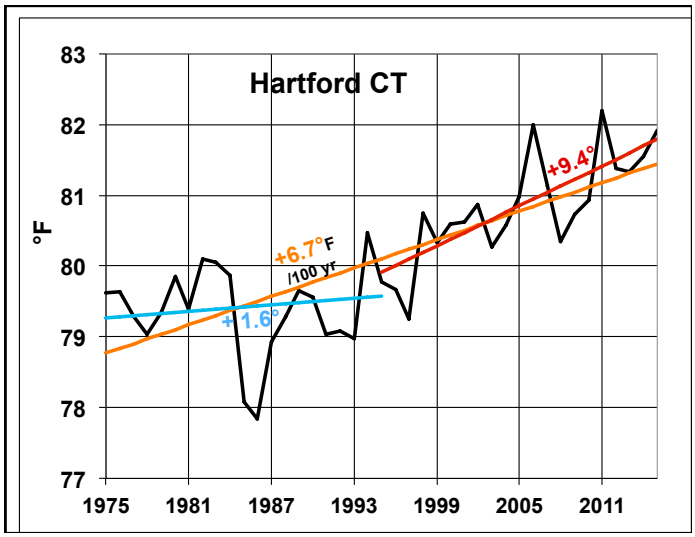
Hartford CT
°F
83
82
81
80
79
78
77
1975
1981
1987
1993
1999
2005
2011
+6.7°F
/100 yr
+1.6°
+9.4°

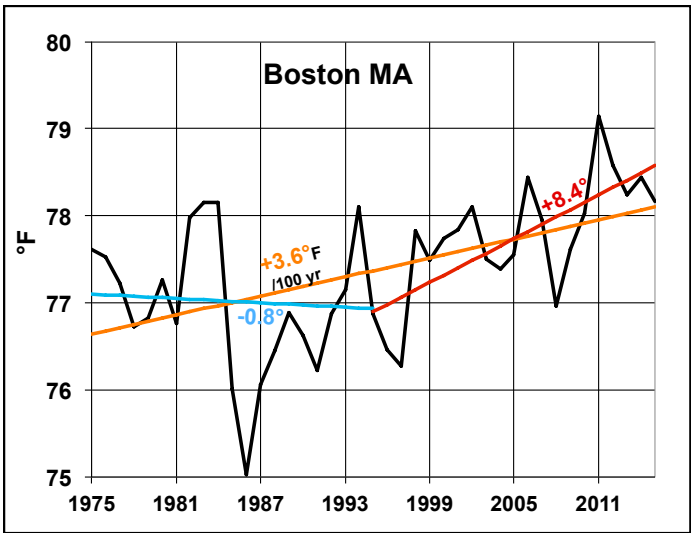
Boston MA
°F
80
79
78
77
76
75
1975
1981
1987
1993
1999
2005
2011
+3.6°F
/100 yr
-0.8°
+8.4°

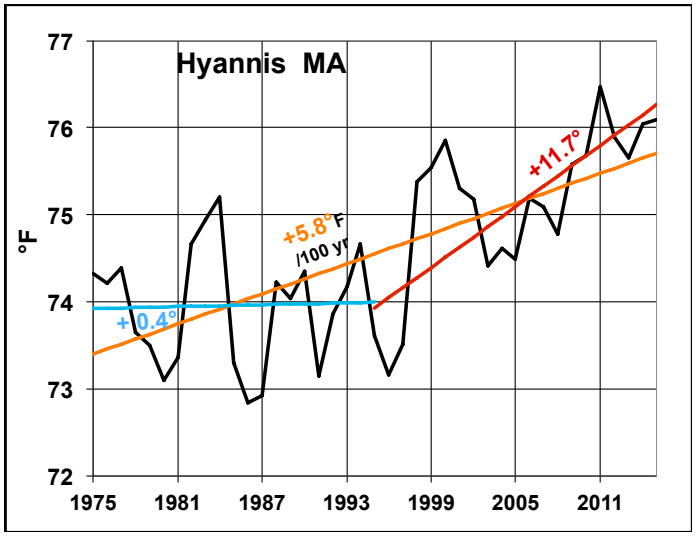
Hyannis MA
°F
77
76
75
74
73
72
1975
1981
1987
1993
1999
2005
2011
+5.8°F
/100 yr
+0.4°
+11.7°

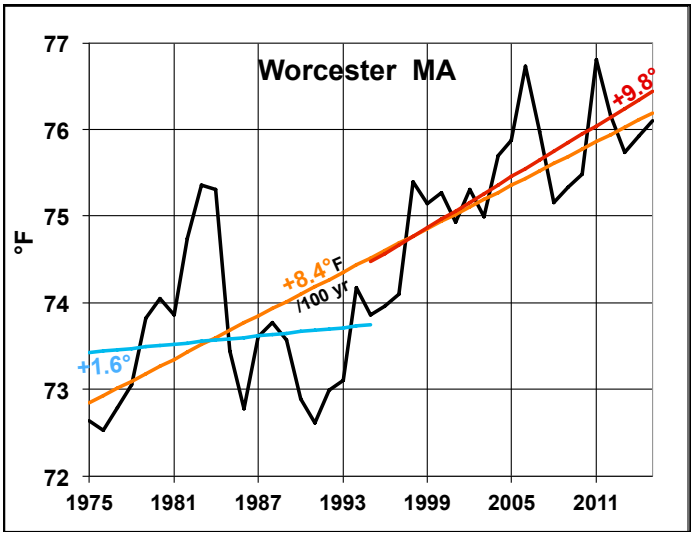
Worcester MA
°F
77
76
75
74
73
72
1975
1981
1987
1993
1999
2005
2011
+8.4°F
/100 yr
+1.6°
+9.8°

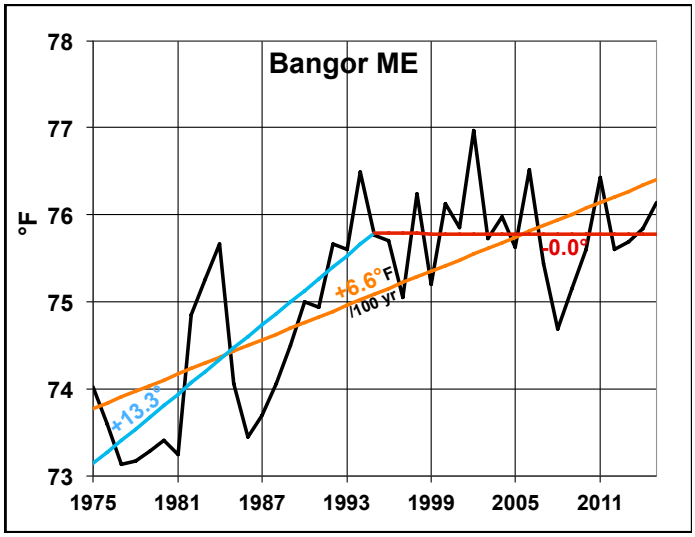
Bangor ME
°F
78
77
76
75
74
73
1975
1981
1987
1993
1999
2005
2011
+13.3°
+6.6°F
/100 yr
-0.0°

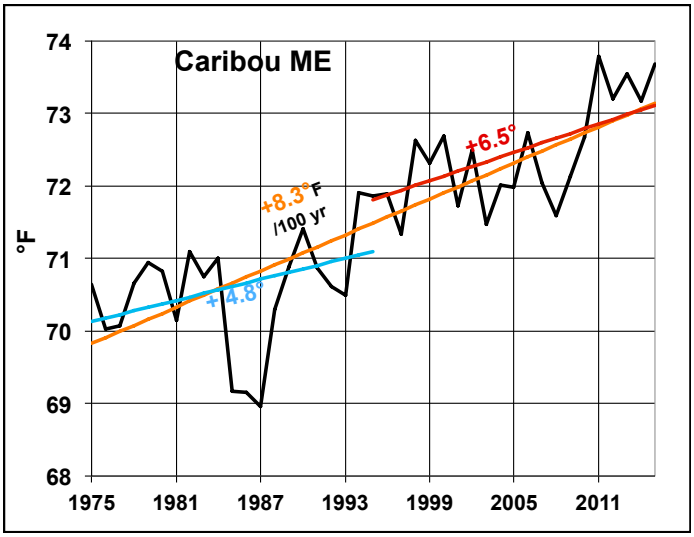
Caribou ME
°F
74
73
72
71
70
69
68
1975
1981
1987
1993
1999
2005
2011
+8.3°F
/100 yr
+4.8°
+6.5°

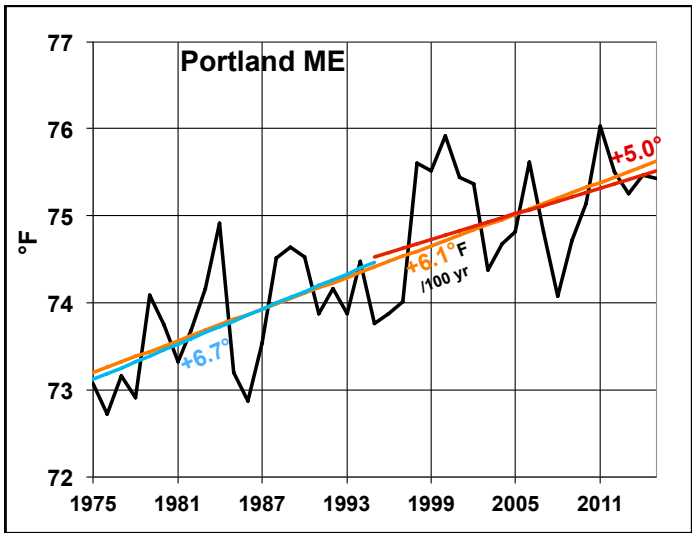
Portland ME
°F
77
76
75
74
73
72
1975
1981
1987
1993
1999
2005
2011
+6.7°
+6.1°F
/100 yr
+5.0°

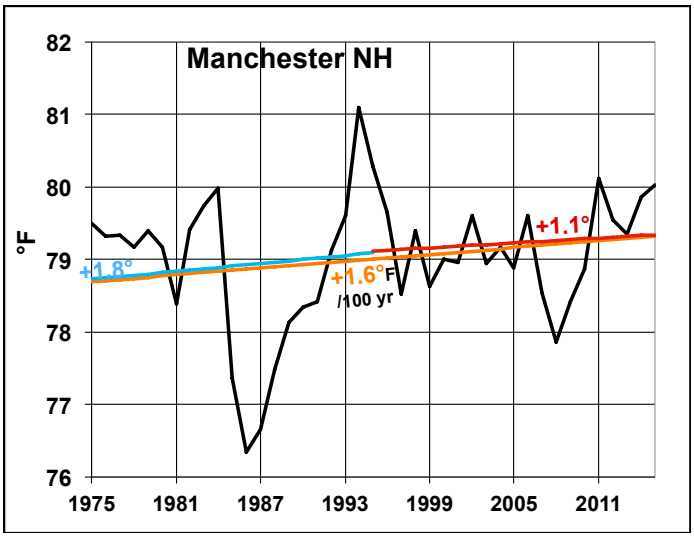
Manchester NH
°F
82
81
80
79
78
77
76
1975
1981
1987
1993
1999
2005
2011
+1.8°
+1.6°F
/100 yr
+1.1°

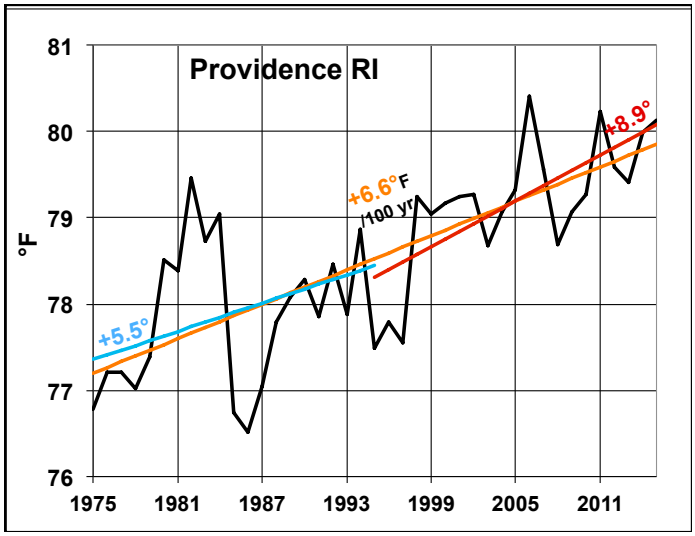
Providence RI
°F
81
80
79
78
77
76
1975
1981
1987
1993
1999
2005
2011
+5.5°
+6.6°F
/100 yr
+8.9°

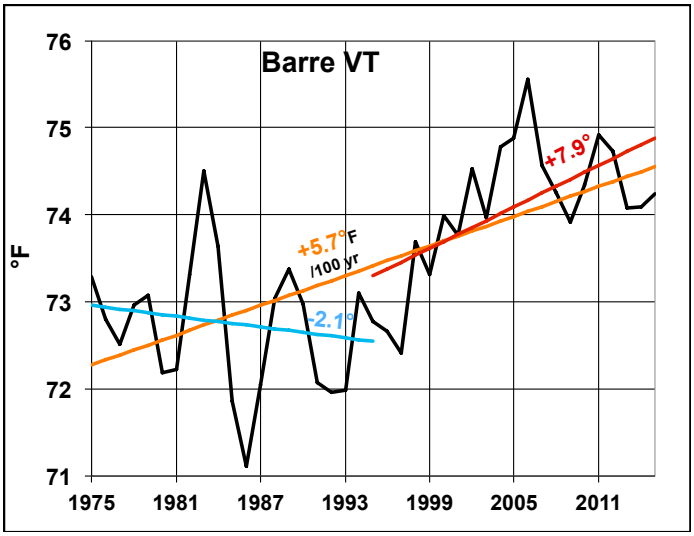
Barre VT
°F
76
75
74
73
72
71
1975
1981
1987
1993
1999
2005
2011
+5.7°F
/100 yr
-2.1°
+7.9°