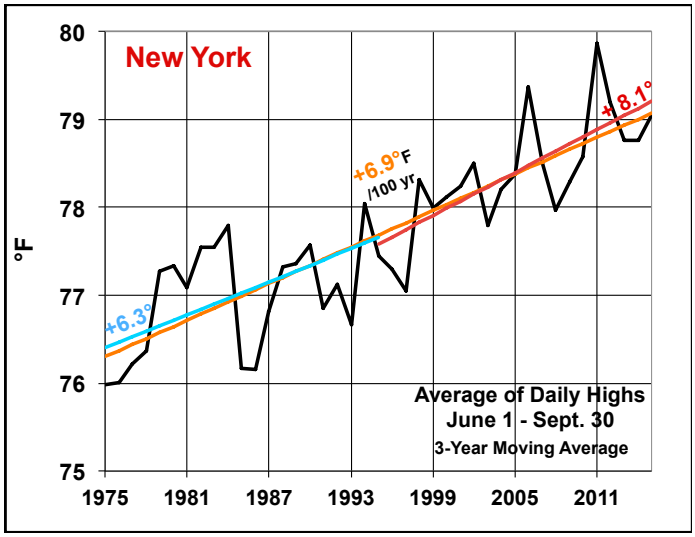
New York
°F
80
79
78
77
76
75
1975
1981
1987
1993
1999
2005
2011
+6.3°
+6.9°F
/100 yr
+8.1°
Average of Daily Highs
June 1 - Sept. 30
3-Year Moving Average

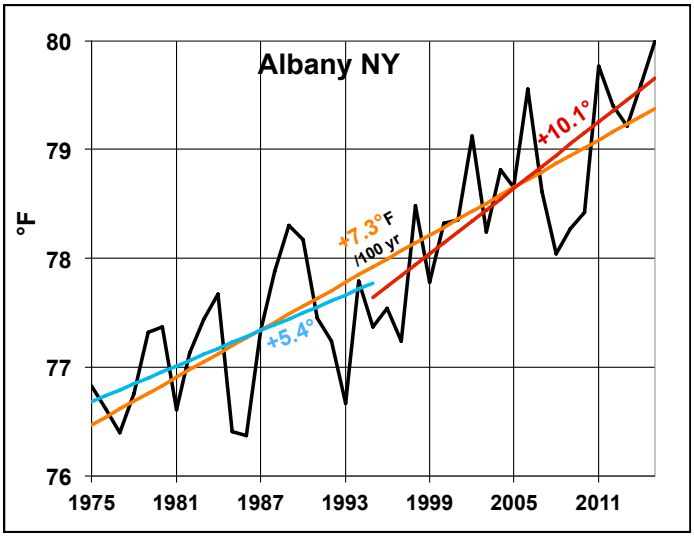
Albany NY
°F
80
79
78
77
76
1975
1981
1987
1993
1999
2005
2011
+5.4°
+7.3°F
/100 yr
+10.1°

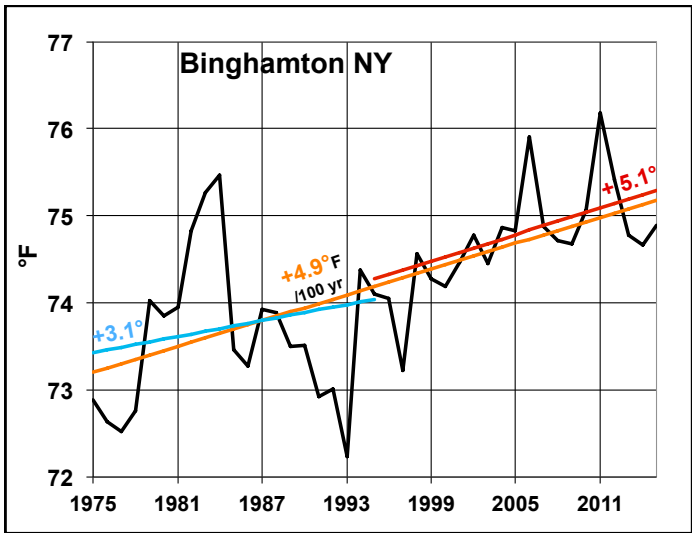
Binghamton NY
°F
77
76
75
74
73
72
1975
1981
1987
1993
1999
2005
2011
+3.1°
+4.9°F
/100 yr
+5.1°

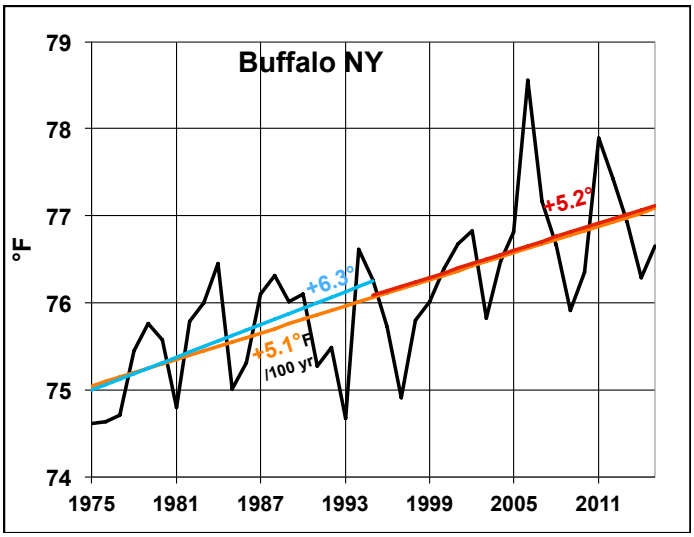
Buffalo NY
°F
79
78
77
76
75
74
1975
1981
1987
1993
1999
2005
2011
+6.3°
+5.1°F
/100 yr
+5.2°

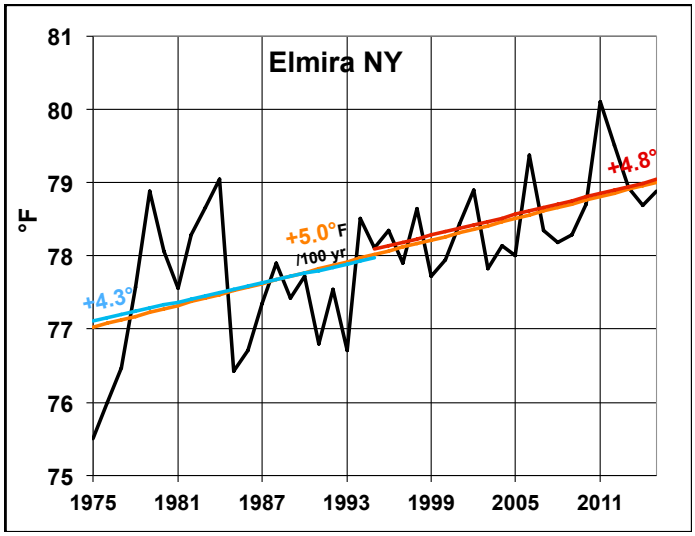
Elmira NY
°F
81
80
79
78
77
76
75
1975
1981
1987
1993
1999
2005
2011
+4.3°
+5.0°F
/100 yr
+4.8°

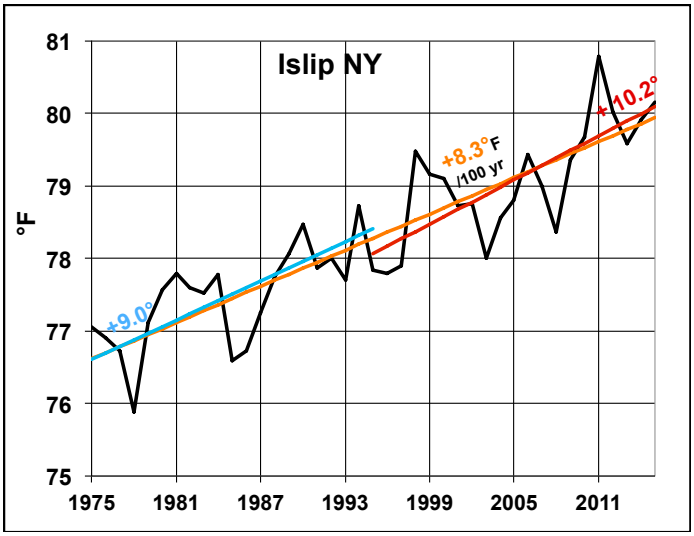
Islip NY
°F
81
80
79
78
77
76
75
1975
1981
1987
1993
1999
2005
2011
+9.0°
+8.3°F
/100 yr
+10.2°

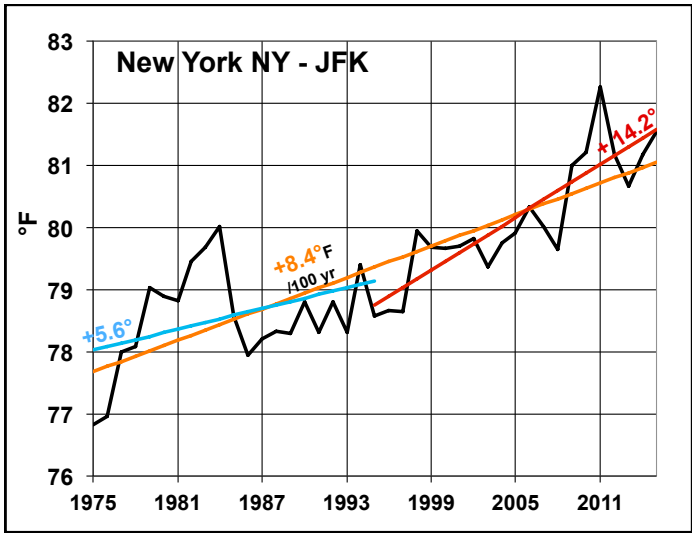
New York NY - JFK
°F
83
82
81
80
79
78
77
76
1975
1981
1987
1993
1999
2005
2011
+5.6°
+8.4°F
/100 yr
+14.2°

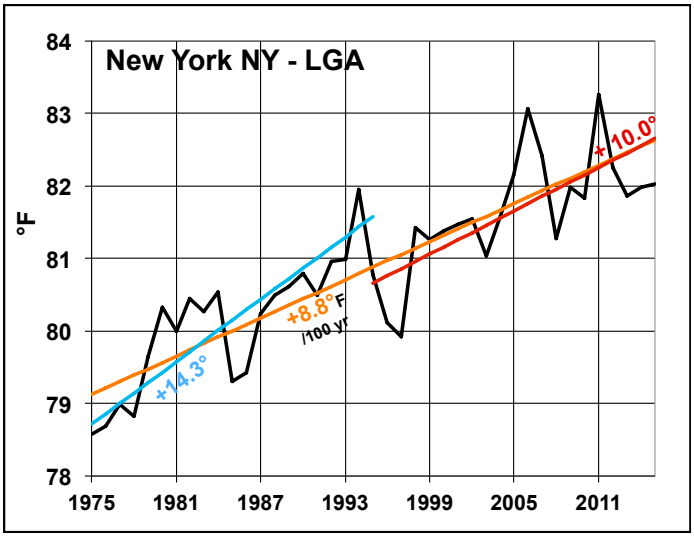
New York NY - LGA
°F
84
83
82
81
80
79
78
1975
1981
1987
1993
1999
2005
2011
+14.3°
+8.8°F
/100 yr
+10.0°

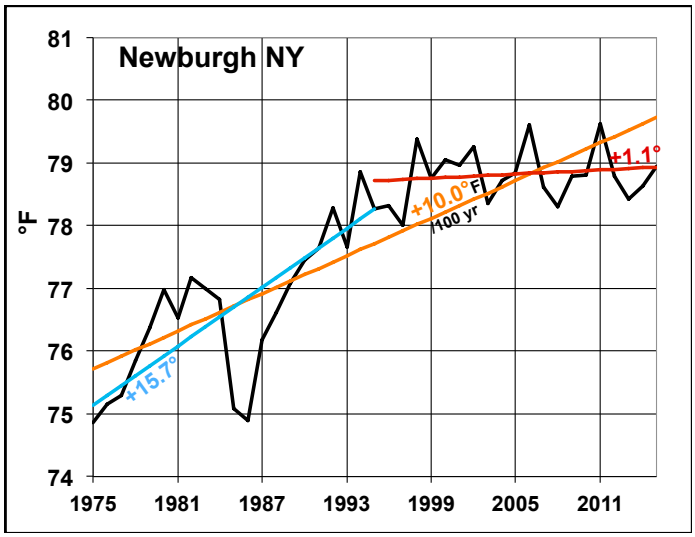
Newburgh NY
°F
81
80
79
78
77
76
75
74
1975
1981
1987
1993
1999
2005
2011
+15.7°
+10.0°F
/100 yr
+1.1°

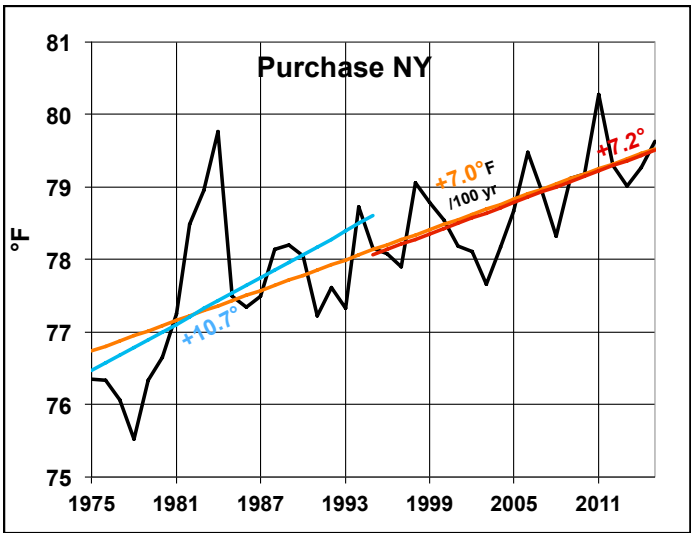
Purchase NY
°F
81
80
79
78
77
76
75
1975
1981
1987
1993
1999
2005
2011
+10.7°
+7.0°F
/100 yr
+7.2°

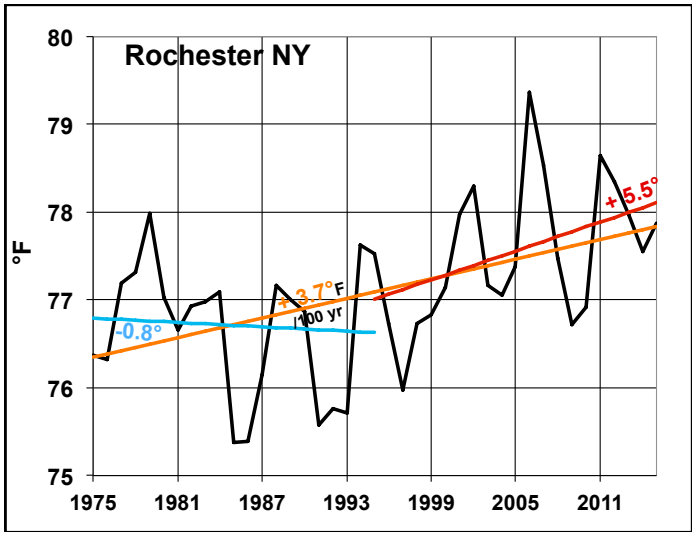
Rochester NY
°F
80
79
78
77
76
75
1975
1981
1987
1993
1999
2005
2011
-0.8°
+3.7°F
/100 yr
+5.5°

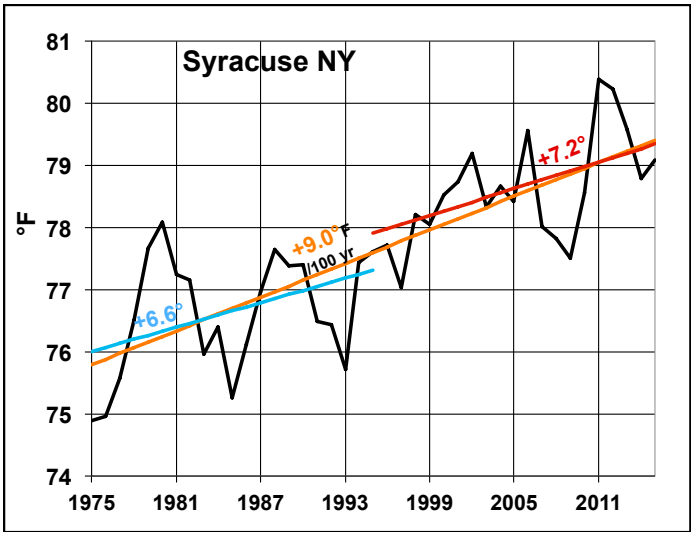
Syracuse NY
°F
81
80
79
78
77
76
75
74
1975
1981
1987
1993
1999
2005
2011
+6.6°
+9.0°F
/100 yr
+7.2°

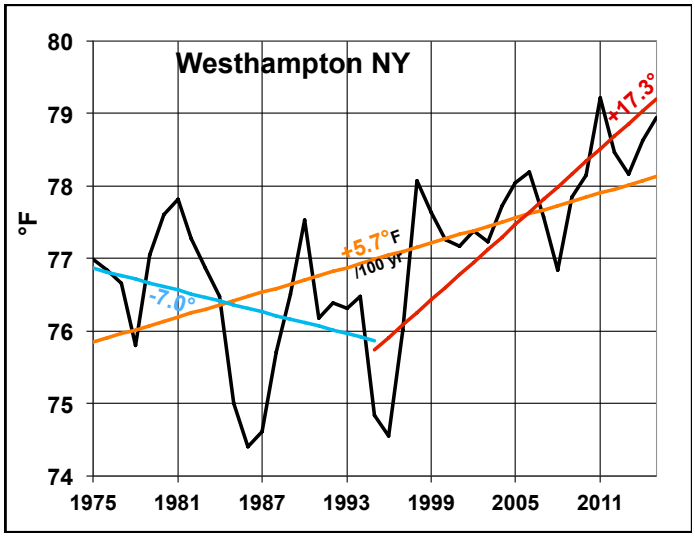
Westhampton NY
°F
80
79
78
77
76
75
74
1975
1981
1987
1993
1999
2005
2011
+5.7°F
/100 yr
-7.0°
+17.3°