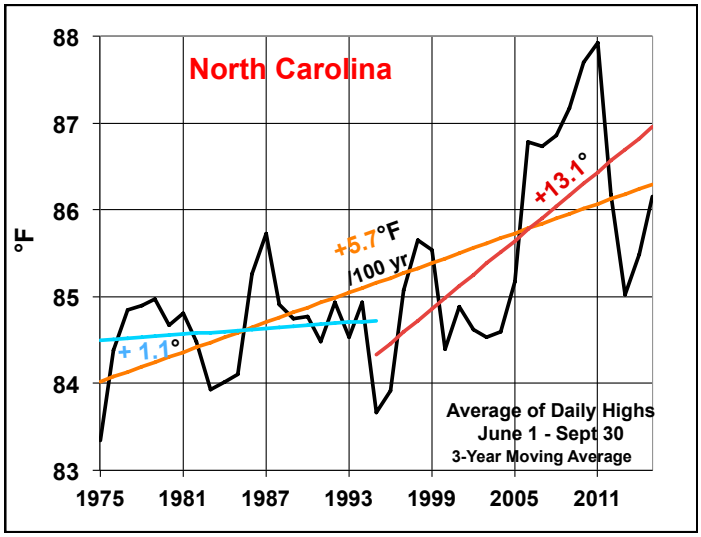
North Carolina
°F
88
87
86
85
84
83
1975
1981
1987
1993
1999
2005
2011
+ 1.1°
+5.7°F
/100 yr
+13.1°
Average of Daily Highs
June 1 - Sept 30
3-Year Moving Average

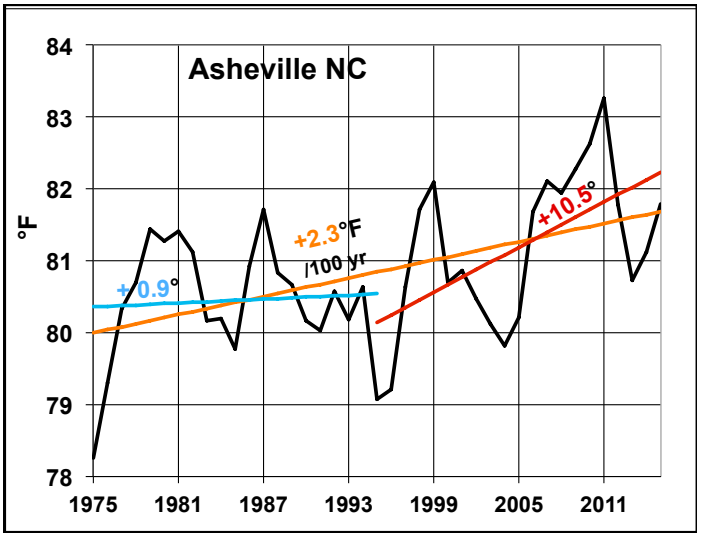
Asheville NC
°F
84
83
82
81
80
79
78
1975
1981
1987
1993
1999
2005
2011
+0.9°
+2.3°F
/100 yr
+10.5°

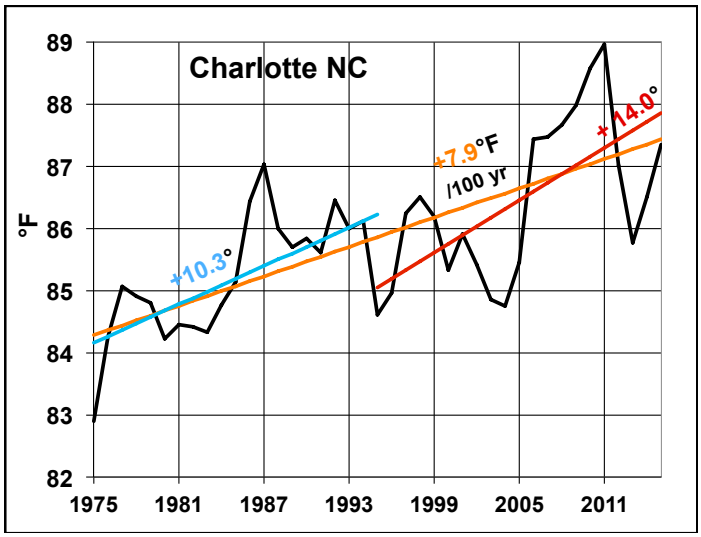
Charlotte NC
°F
89
88
87
86
85
84
83
82
1975
1981
1987
1993
1999
2005
2011
+10.3°
+7.9°F
/100 yr
+14.0°

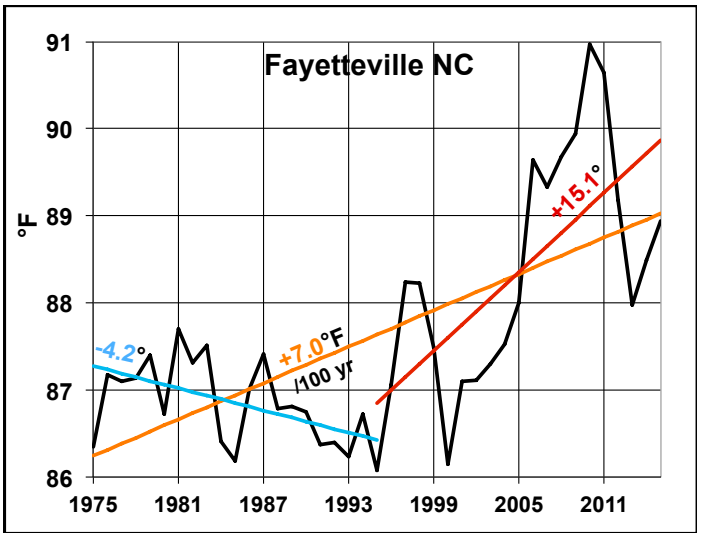
Fayetteville NC
°F
91
90
89
88
87
86
1975
1981
1987
1993
1999
2005
2011
-4.2°
+7.0°F
/100 yr
+15.1°

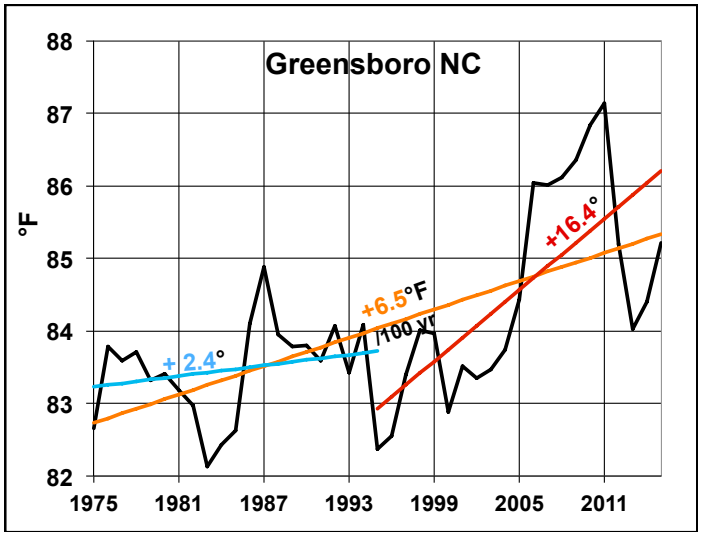
Greensboro NC
°F
88
87
86
85
84
83
82
1975
1981
1987
1993
1999
2005
2011
+ 2.4°
+6.5°F
/100 yr
+16.4°

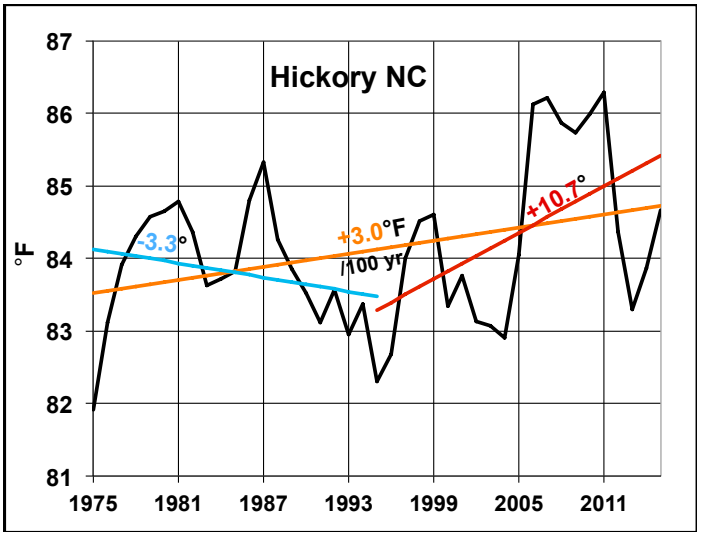
Hickory NC
°F
87
86
85
84
83
82
81
1975
1981
1987
1993
1999
2005
2011
-3.3°
+3.0°F
/100 yr
+10.7°

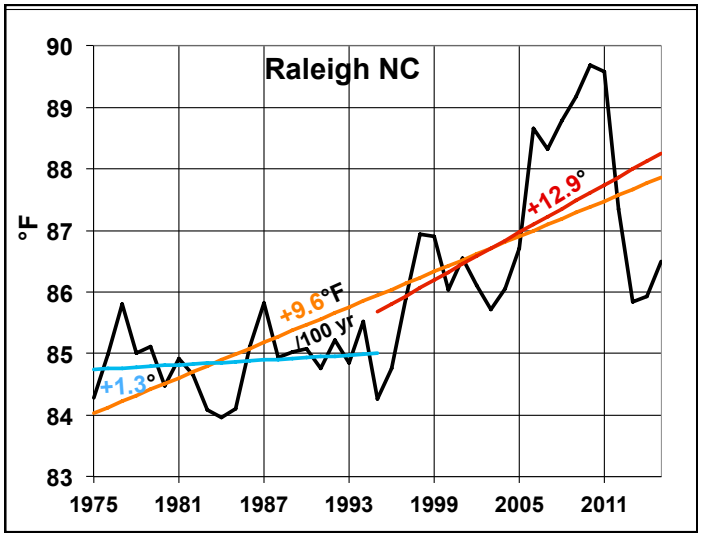
Raleigh NC
°F
90
89
88
87
86
85
84
83
1975
1981
1987
1993
1999
2005
2011
+1.3°
+9.6°F
/100 yr
+12.9°

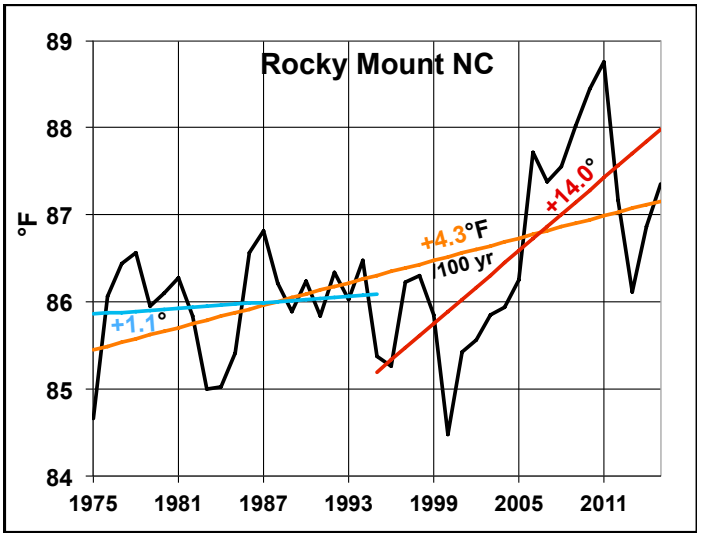
Rocky Mount NC
°F
89
88
87
86
85
84
1975
1981
1987
1993
1999
2005
2011
+1.1°
+4.3°F
/100 yr
+14.0°

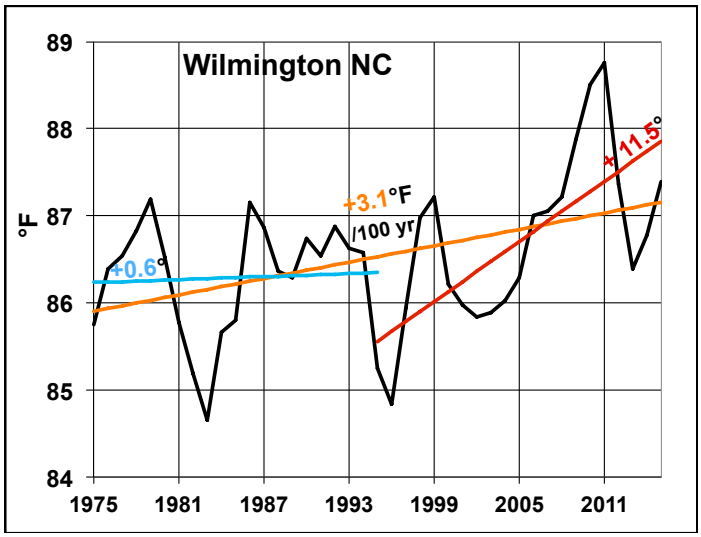
Wilmington NC
°F
89
88
87
86
85
84
1975
1981
1987
1993
1999
2005
2011
+0.6°
+3.1°F
/100 yr
+11.5°