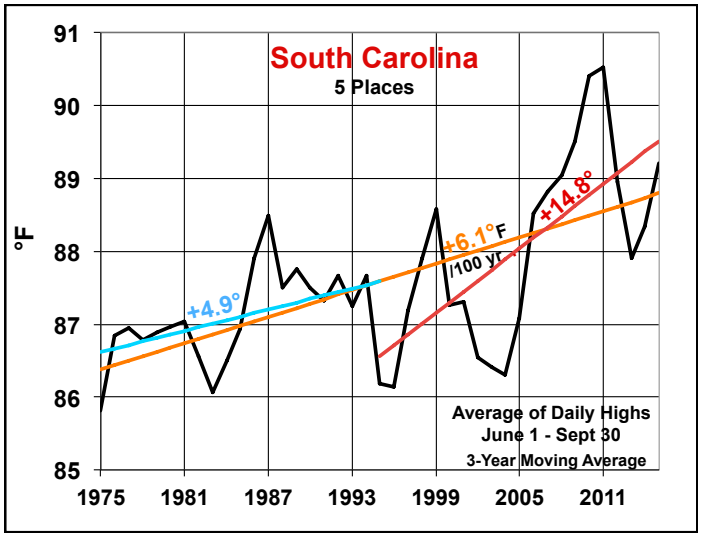
South Carolina
5 Places
°F
+4.9°
+6.1°F
/100 yr
+14.8°
Average of Daily Highs
June 1 - Sept 30
3-Year Moving Average
91
90
89
88
87
86
85
1975
1981
1987
1993
1999
2005
2011

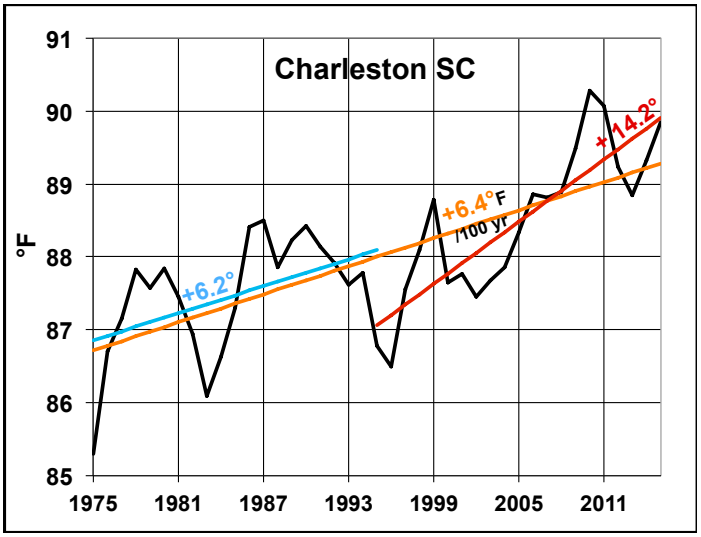
Charleston SC
°F
+6.2°
+6.4°F
/100 yr
+14.2°
91
90
89
88
87
86
85
1975
1981
1987
1993
1999
2005
2011

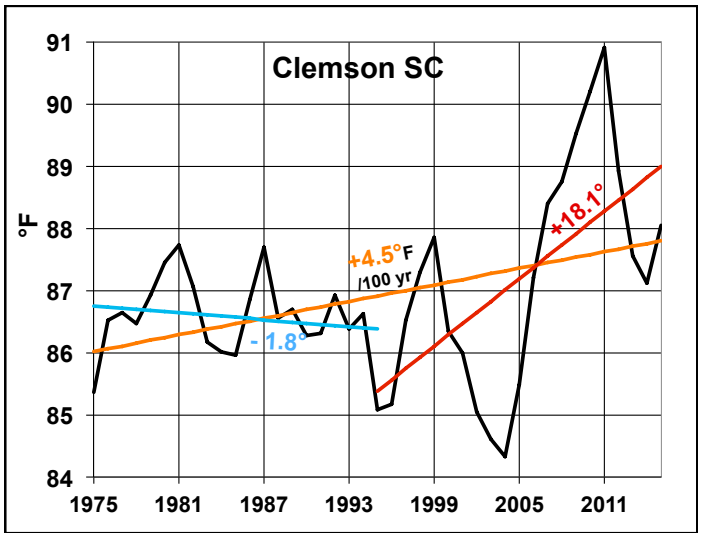
Clemson SC
°F
- 1.8°
+4.5°F
/100 yr
+18.1°
91
90
89
88
87
86
85
84
1975
1981
1987
1993
1999
2005
2011

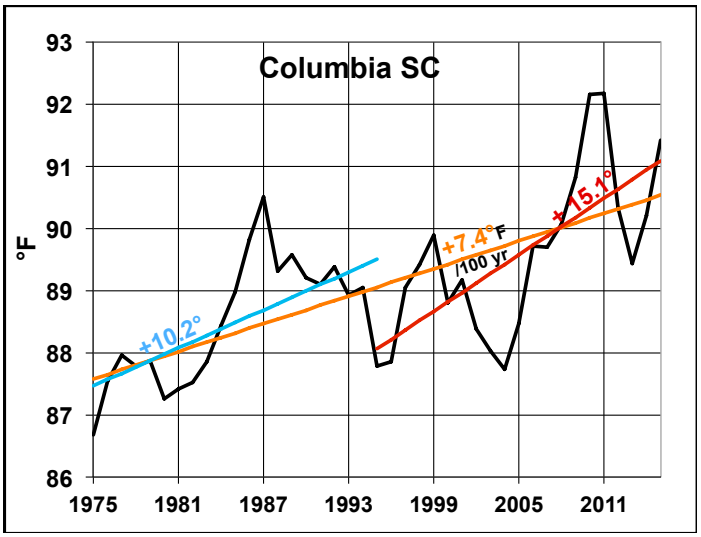
Columbia SC
°F
+10.2°
+7.4°F
/100 yr
+15.1°
93
92
91
90
89
88
87
86
1975
1981
1987
1993
1999
2005
2011

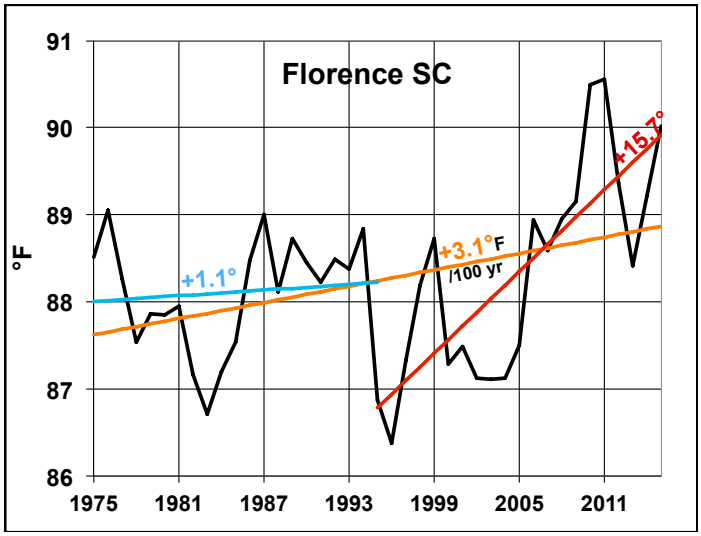
Florence SC
°F
+1.1°
+3.1°F
/100 yr
+15.7°
91
90
89
88
87
86
1975
1981
1987
1993
1999
2005
2011

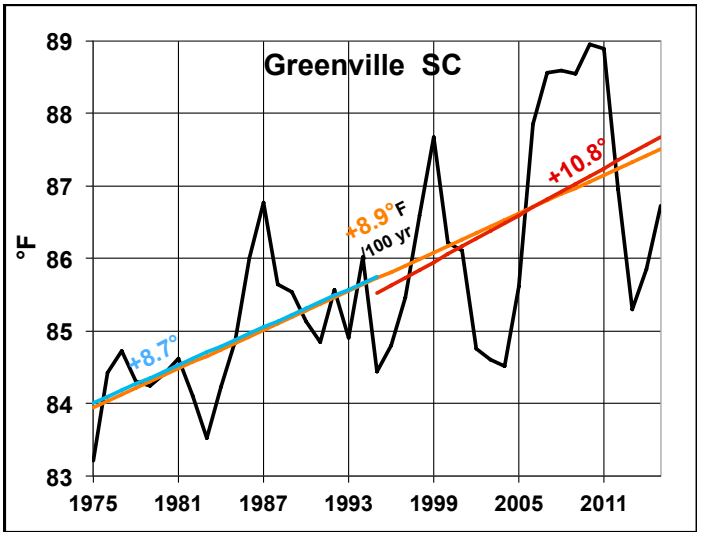
Greenville SC
°F
+8.7°
+8.9°F
/100 yr
+10.8°
89
88
87
86
85
84
83
1975
1981
1987
1993
1999
2005
2011