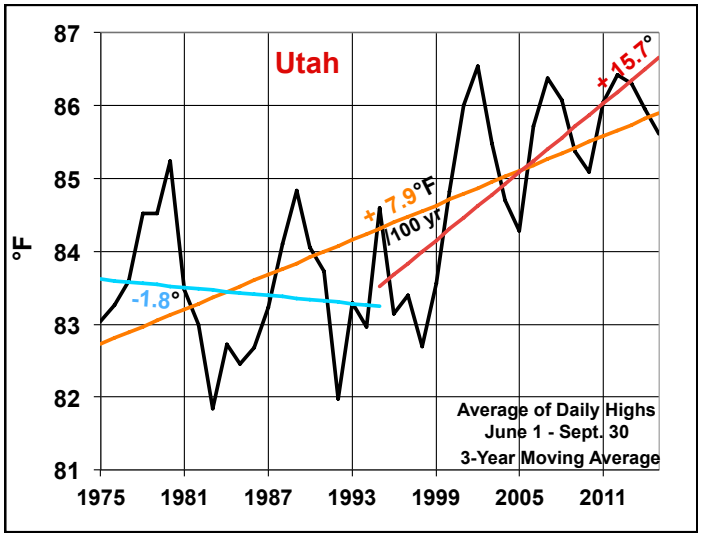
Utah
°F
87
86
85
84
83
82
81
1975
1981
1987
1993
1999
2005
2011
+15.7°
+7.9°F
/100 yr
-1.8°
Average of Daily Highs
June 1 - Sept. 30
3-Year Moving Average

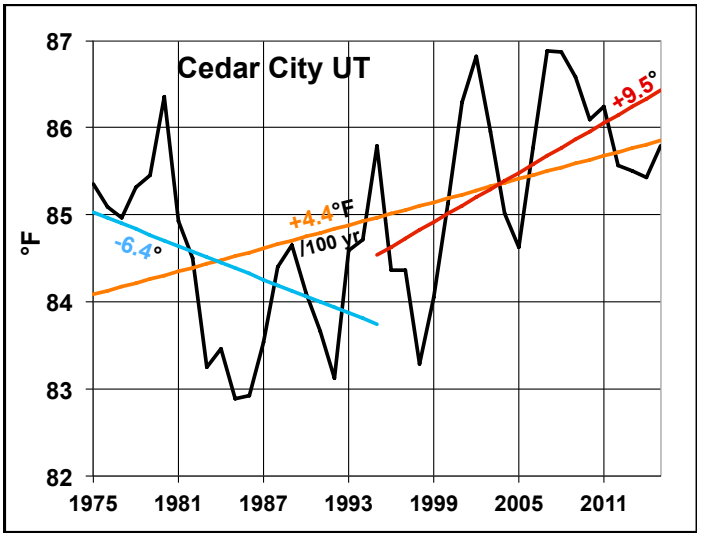
Cedar City UT
°F
87
86
85
84
83
82
1975
1981
1987
1993
1999
2005
2011
+9.5°
+4.4°F
/100 yr
-6.4°

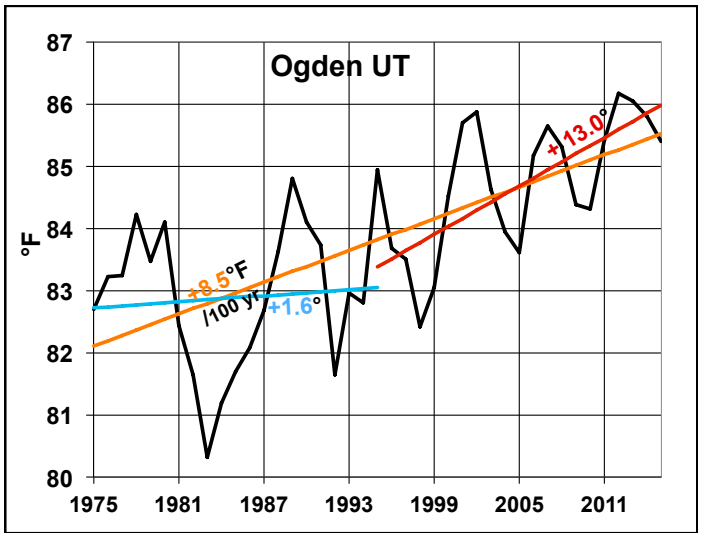
Ogden UT
°F
87
86
85
84
83
82
81
80
1975
1981
1987
1993
1999
2005
2011
+13.0°
+8.5°F
/100 yr
+1.6°

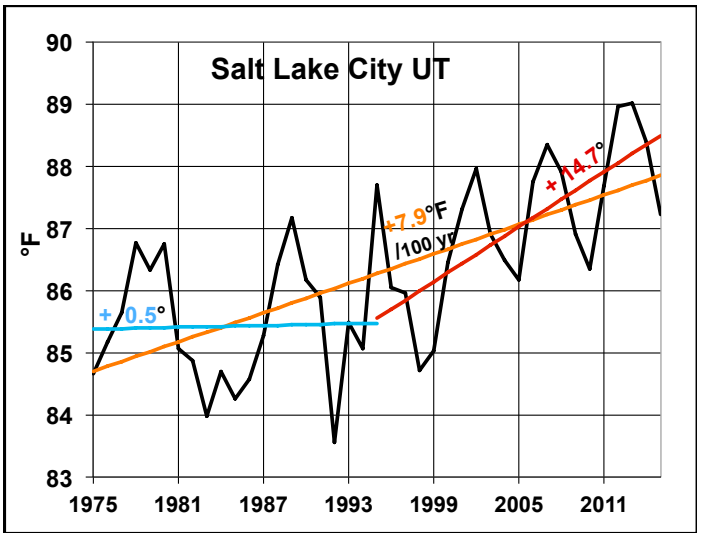
Salt Lake City UT
°F
90
89
88
87
86
85
84
83
1975
1981
1987
1993
1999
2005
2011
+14.7°
+7.9°F
/100 yr
+0.5°

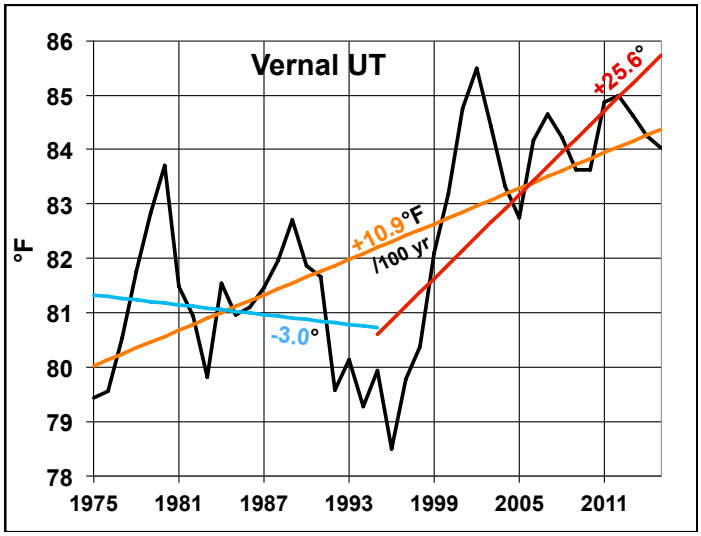
Vernal UT
°F
86
85
84
83
82
81
80
79
78
1975
1981
1987
1993
1999
2005
2011
+25.6°
+10.9°F
/100 yr
-3.0°