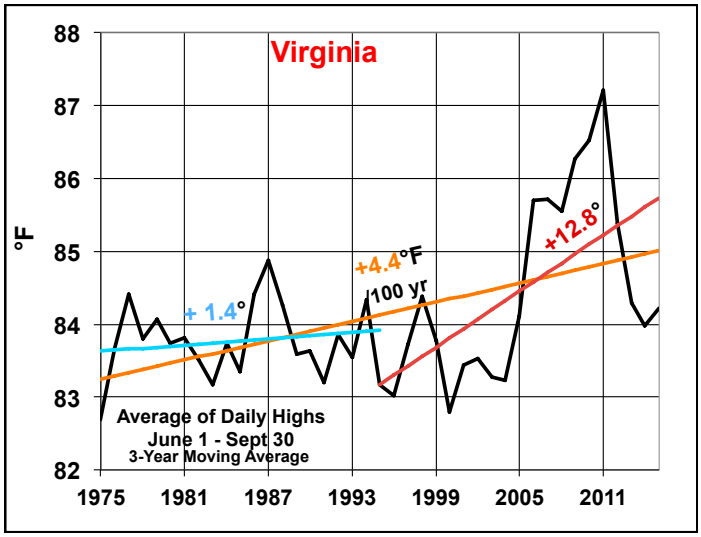
Virginia
°F
88
87
86
85
84
83
82
1975
1981
1987
1993
1999
2005
2011
+ 1.4°
+4.4°F
/100 yr
+12.8°
Average of Daily Highs
June 1 - Sept 30
3-Year Moving Average

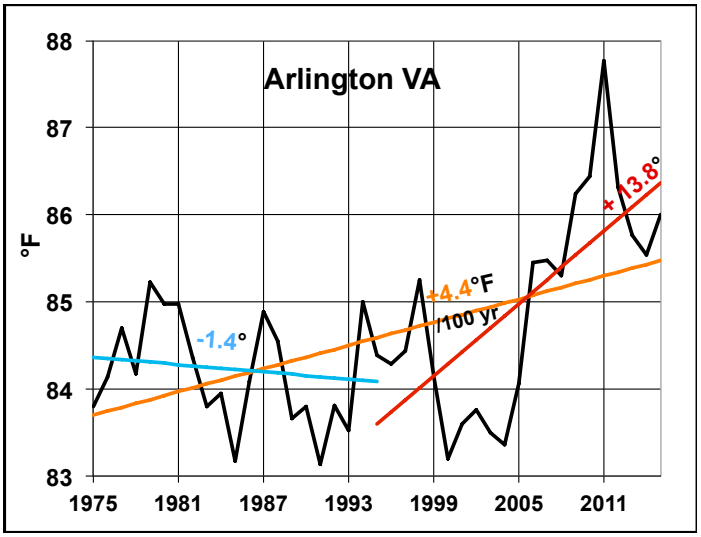
Arlington VA
°F
88
87
86
85
84
83
1975
1981
1987
1993
1999
2005
2011
-1.4°
+4.4°F
/100 yr
+13.8°

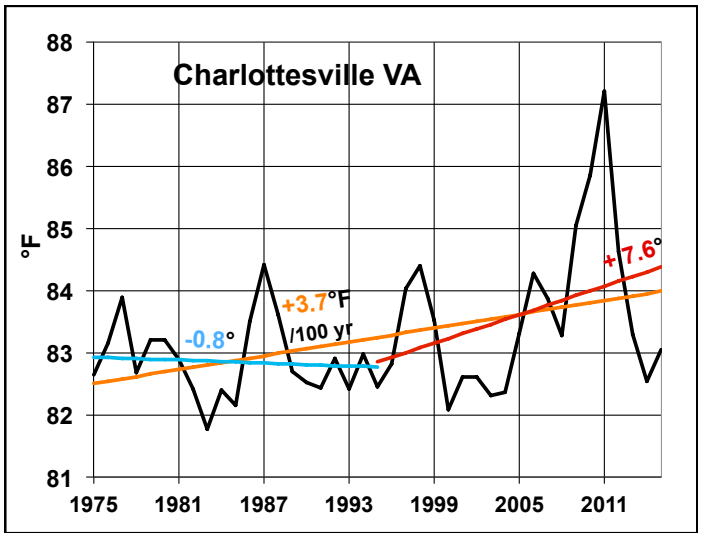
Charlottesville VA
°F
88
87
86
85
84
83
82
81
1975
1981
1987
1993
1999
2005
2011
-0.8°
+3.7°F
/100 yr
+7.6°

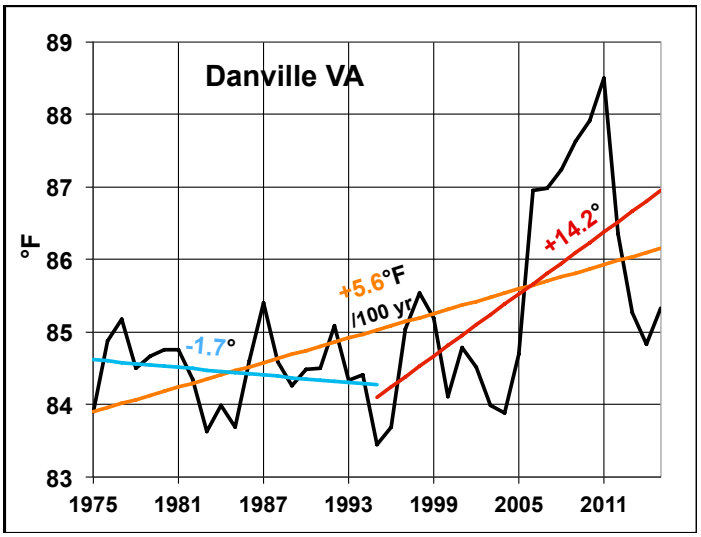
Danville VA
°F
89
88
87
86
85
84
83
1975
1981
1987
1993
1999
2005
2011
-1.7°
+5.6°F
/100 yr
+14.2°

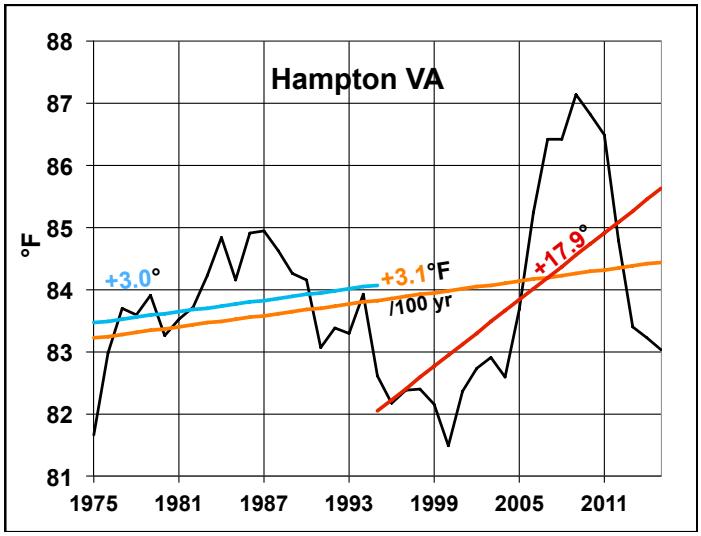
Hampton VA
°F
88
87
86
85
84
83
82
81
1975
1981
1987
1993
1999
2005
2011
+3.0°
+3.1°F
/100 yr
+17.9°

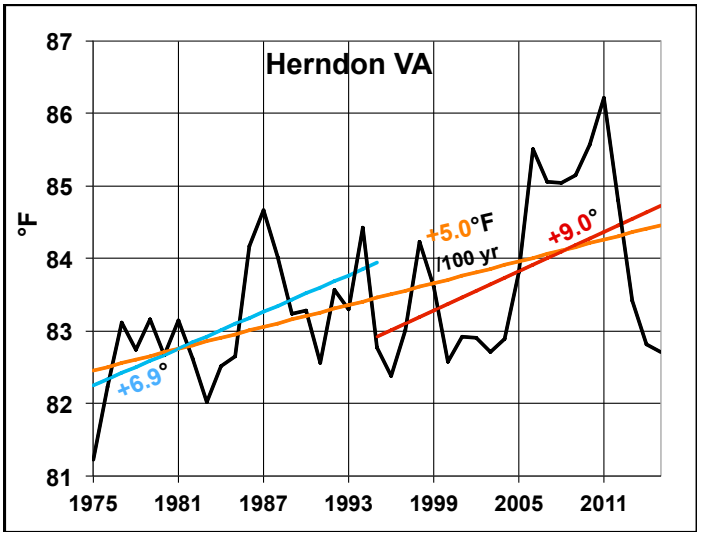
Herndon VA
°F
87
86
85
84
83
82
81
1975
1981
1987
1993
1999
2005
2011
+6.9°
+5.0°F
/100 yr
+9.0°

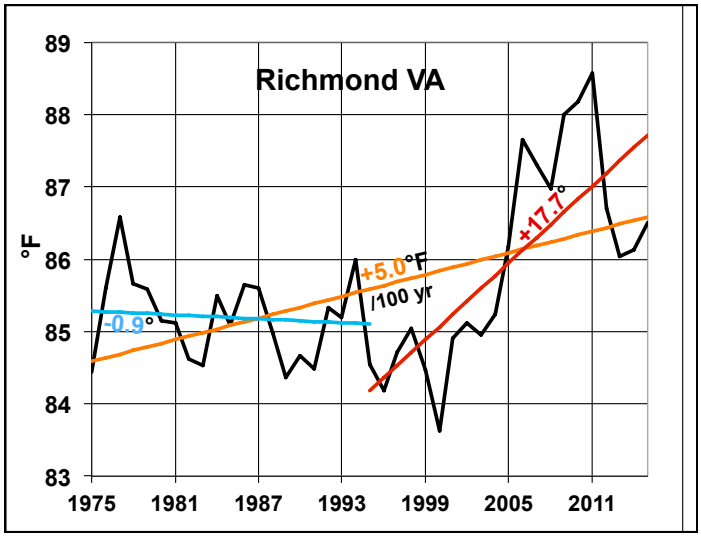
Richmond VA
°F
89
88
87
86
85
84
83
1975
1981
1987
1993
1999
2005
2011
-0.9°
+5.0°F
/100 yr
+17.7°

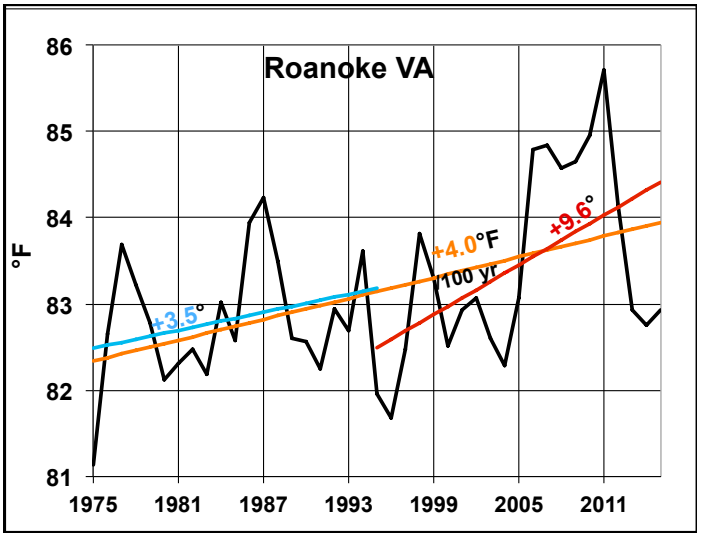
Roanoke VA
°F
86
85
84
83
82
81
1975
1981
1987
1993
1999
2005
2011
+3.5°
+4.0°F
/100 yr
+9.6°