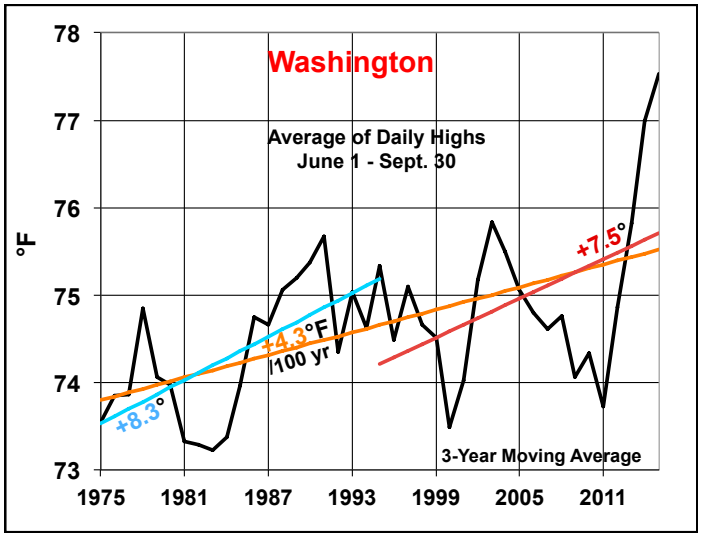
Washington
Average of Daily Highs
June 1 - Sept. 30
°F
78
77
76
75
74
73
1975
1981
1987
1993
1999
2005
2011
+8.3°
+4.3°F
/100 yr
+7.5°
3-Year Moving Average

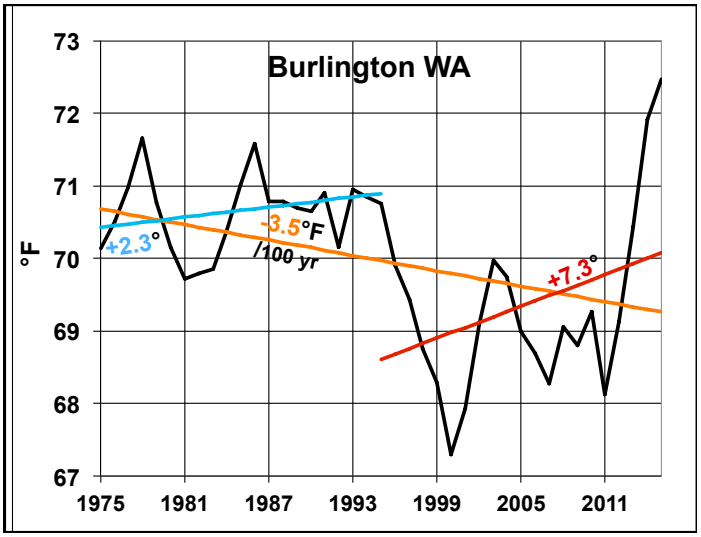
Burlington WA
°F
73
72
71
70
69
68
67
1975
1981
1987
1993
1999
2005
2011
+2.3°
-3.5°F
/100 yr
+7.3°

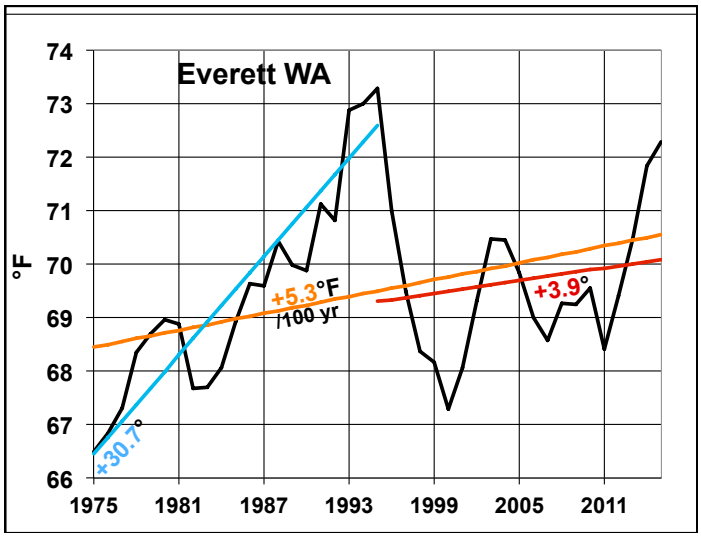
Everett WA
°F
74
73
72
71
70
69
68
67
66
1975
1981
1987
1993
1999
2005
2011
+30.7°
+5.3°F
/100 yr
+3.9°

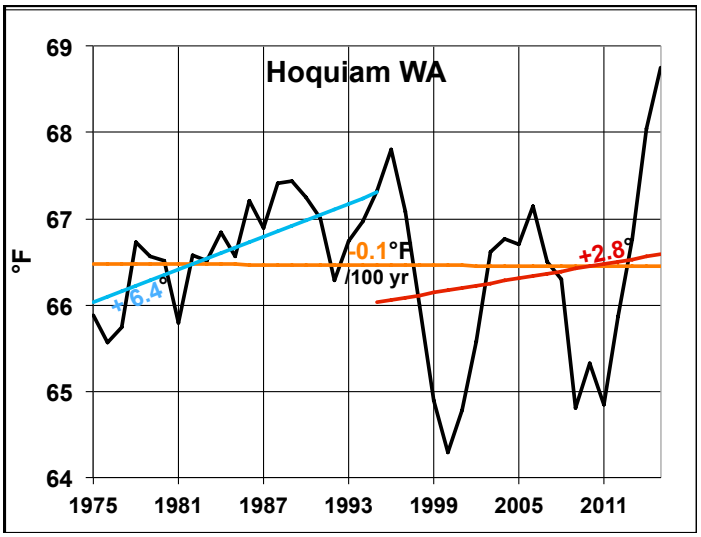
Hoquiam WA
°F
69
68
67
66
65
64
1975
1981
1987
1993
1999
2005
2011
+6.4°
-0.1°F
/100 yr
+2.8°

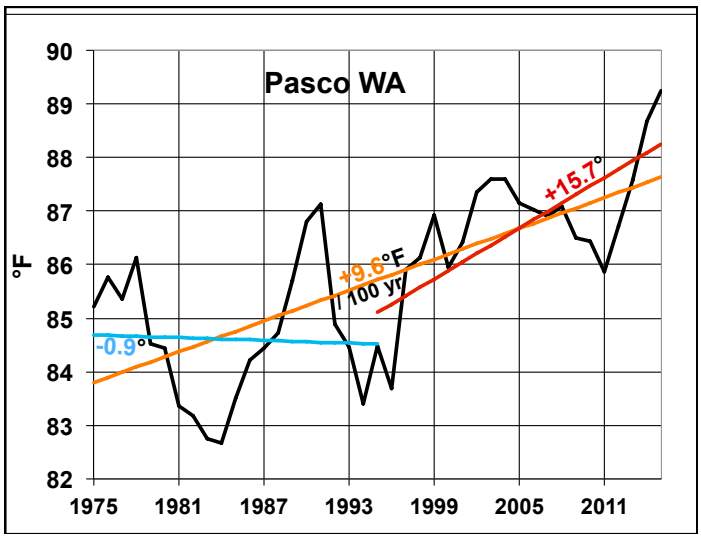
Pasco WA
°F
90
89
88
87
86
85
84
83
82
1975
1981
1987
1993
1999
2005
2011
-0.9°
+9.6°F
/ 100 yr
+15.7°

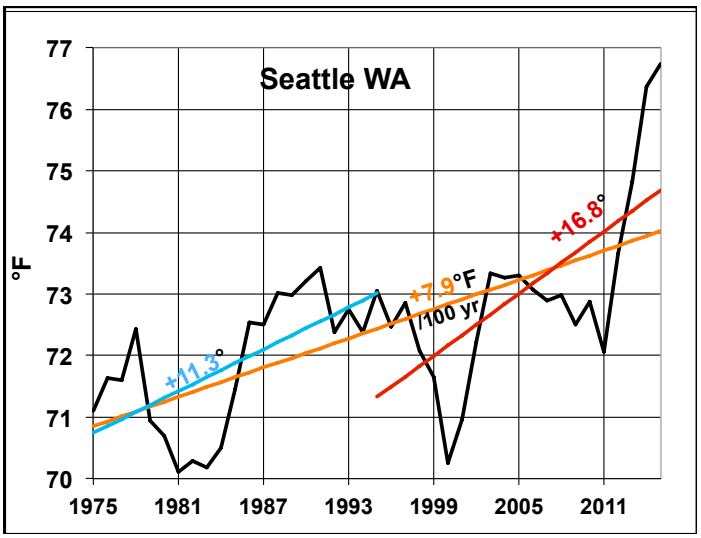
Seattle WA
°F
77
76
75
74
73
72
71
70
1975
1981
1987
1993
1999
2005
2011
+11.3°
+7.9°F
/100 yr
+16.8°

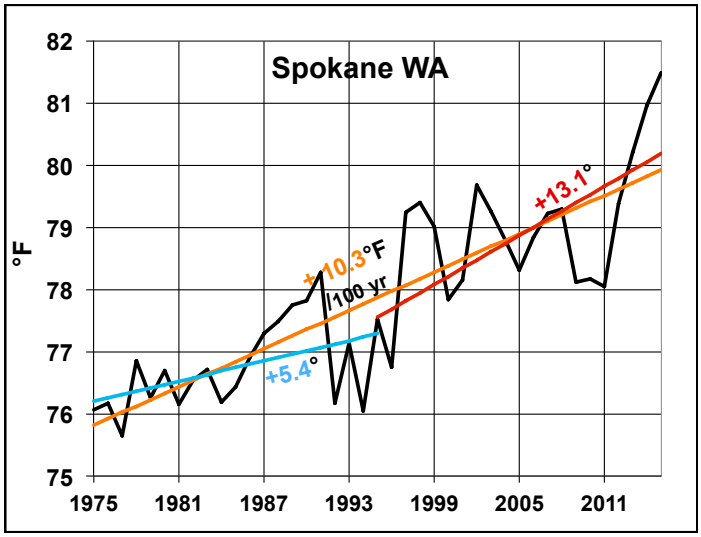
Spokane WA
°F
82
81
80
79
78
77
76
75
1975
1981
1987
1993
1999
2005
2011
+10.3°F
/100 yr
+13.1°
+5.4°

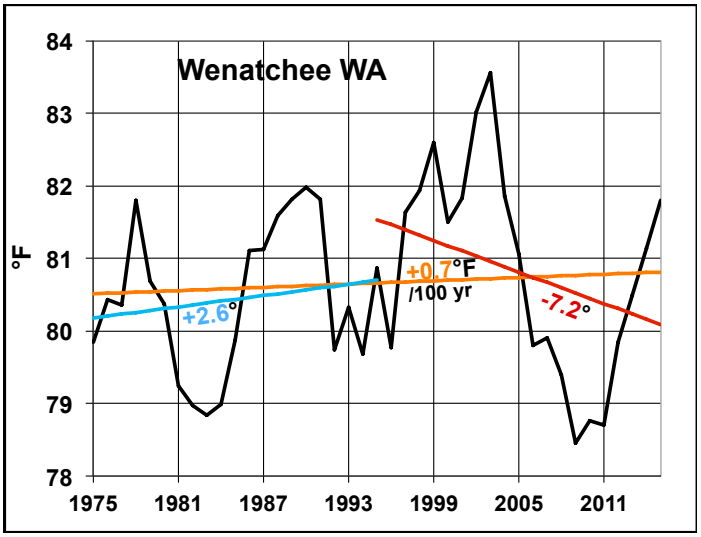
Wenatchee WA
°F
84
83
82
81
80
79
78
1975
1981
1987
1993
1999
2005
2011
+0.7°F
/100 yr
+2.6°
-7.2°